

<u>NZLTC - "New Zealand -</u> <u>Leadership Training for Christ"</u>

Assists in Developing God-given gifts and talents,

Year-round involvement of both Youth and Adults,

Encourages spending Consistent,

Quality time in God's Word,

Opens Mentoring by Mature Christians of Our Youth,

Provides Opportunities for Servant Leadership,

Breeds Confidence, Determination, Knowledge & Wisdom,

Stimulates Spiritual, Mental & Physical Growth,

Fosters Loving God with all their Heart, Soul, Mind & Strength,

Areas for the church of tomorrow to learn serving today.

Our Congregations have so many Young Men and Women that will one day make great Preachers & Wives, Song Leaders & Wives, Bible class Teachers, Christian Fathers and Mothers with Godly training and encouragement from Wise and Caring Christian Adults. Leadership Training for Christ will equip our Youth of today with stable Christian skills for leading Christ's church in an ever changing world. By spending our time immersed in God's Word we learn through study exactly how, who and why we live in God's Will and what He wants us to become in His Son. Our Fellowship grows as we work on serving others as we grow in our desire to be more like Jesus in reaching and teaching. *"…and teaching them to obey everything I have commanded you. And surely I am with you always, to the very end of the age." Matthew* 28:20

(*NIV*) As Christian Adults and Parents, we must make sure our Youth are trained in ways that encourage them to make Godly choices in all their daily living. Our challenge is to assist and help them in any and every way possible to equip them for becoming tomorrows leaders striving to make Christ the center of all their present and future lives in His church. "Just as each of us has one body with many members, and these members do not all have the same function, so in Christ we who are many form one body, and

each member belongs to all the others. We have different gifts, according to the grace given us." Romans 12:4-6(NIV) New Zealand Leadership Training for Christ is committed to the Developing of Leadership among our Youth. For these activities to be of Maximum benefit the NZLTC Preparation MUST be the Student's Own Work. Encouragement, guidance and resources are to be provided to help the Student's Best Efforts come forth in finding and bringingout their God-given gifts and talents. NZLTC places the main emphasis on servant leadership targeting the roles of both individual and team participation along with exceptional personal effort in seeking to serve God. Integrating these Youth leaders & New Christians into everyday church activities, roles and responsibilities will bring spiritual rewards for everyone involved in serving. Jesus Christ showed His servant spirit over and over in His everyday life. He has set the highest example we can seek to attain -*"Instead, whoever wants to become great among you must be your* servant and whoever wants to be first must be your slave --- just as the

servant, and whoever wants to be first must be your slave --- just as the Son of Man did not come to be served, but to serve, and to give His life as a ransom for many." Matthew 20:26-28 (NIV) May God bless the work around the world as we seek to serve in reaching and teaching of the Love and Grace that is in Christ Jesus. In His service, Michael & Tammy Ritter

<u>"Current Theme Logo Design"</u>

"Christian T-Shirt Design"

# Challenge Events:

101C}-Bible Reading 102C}-Bulletin Board/Class Door 103C}-Daily Prayer/Devotion 104C}-Mentoring/Leadership 105C}-Scripture Memory 106C}-Serving Others 107C}-Song Learning 108C}-Signing for the Deaf 109C} BibleTeaching 110C}-Outreach/Mission/Evangelism 111C}-Worship Leadership

# Pre-Convention:

211P}-Christian Writing/Essay212P}-Children's Book213P}-Christian Fiction214P}-Christian Poetry215P}-Radio/Audio Broadcast216P}-Multi Media Presentation217P}-Short Film218P}-church Bulletin219P}-Song Writing220P}-Video Bible Drama221P}-Christian WEB Page222P}-Christian Card DesignQuilts/Knitting224P}-Stitching/Sewing225P}-Christian Banner

# **Convention Events:**

321}-Sermon Delivery 322}-Bible Bowl 323}-Bible Quiz 324}-Bible Reading 325}-Christian Devotional Singing 326}-Live Modern Christian Drama 327}-Puppets 328}-Scrapbook 329}-Translating/Interpreting 330}-Song Leading 331}-Speech 332}-Christian Art: (Painting, Photography, Computer Graphics, Drawing, Pen&Ink, String Art, Pastels, Sculpture, Mixed Media)

Tauranga church of Christ – Greerton PO Box 3069 1400 Cameron Road Tauranga, Greerton 3142

church phone number 07 541 0388 Michael & Tammy Text number – 0220124251

Website: www.NZLTC.org

Email: <u>tcocg@hotmail.com</u>



2014 - Joshua

'Leading to serve...'

Mark dates on Your Calendar



**Cutoff Dates** 

Registration

**Pre-Convention** 

# **Challenge Events**

NZ Outreach & Evangelism:

[	NZLTC DEADLINES	Serving Others / Outreach	Workshops/Camps
Jan 2014	" Leading to serve"		
Feb 2014	February 28 <sup>th</sup> –'Theme Logo Design' and 'T-shirt Design' DEADLINE (mail-in or deliver)		
Mar 2014			Morningside Camp March 7-9 Karakariki Christian Camp
Apr 2014			
May 2014			
Jun 2014			"Super Saturday"
Jul 2014			
Aug 2014	August 31-Registration Forms & \$25 Registration Fee Cutoff, Pre-Convention Activities Deadline (mail-in or deliver)		
Sep 2014	September 30-Final Corrections Cutoff (emailed or phoned-in)		
Oct 2014	2014, October 25, Saturday – NZLTC Convention 10am until ??	Suggested Scripture Challenge Verses All verses about "Joshua"	
Nov 2014	'Be Strong & Courageous' - Joshua 1:1-9 (9 verses) 'Fear the Lord your God' – Joshua 4:17-24 (8 verses)	'Stand Up!' - Joshua 7:6-15 (10 verses) 'Read God's Word' – Joshua 8:24-35 (11 verses)	'Inquire of the Lord' - Joshua 9:1-14 (14 verses) 'The Lord Can!' - Joshua 10:5- 15 (12 verses)
Dec 2014	'As the Lord Commands' - Joshua 11:12-23 (11 verses)	'Protection' - Joshua 20:1-6 (6 verses) 'God's Promises' – Joshua 23:14-16 (3 verses)	'Serve the LORD' – Joshua 24:11-27 (17 verses)



# **Getting NZLTC started in your church**

Can't quite figure-out what your Youth, Young Christians or even Older Christians can do within church? Well here you can find some most wonderful ways to explore, learn, study & work together as a Fellowship while bringing all the Honor, Praise and Glory to our Lord, God Almighty. I know that looking through all the documents with their ins & outs, ups & downs, cans & can't dos may seem a little like climbing Mt. Taranaki, but lets take it kinda slow. You don't have to jump into everything all at once, take the time to read through all the Events/Activities that are available. Then you can help Everyone choose some they would like to learn and do. This is definitely a way for Everyone to become involved with something to do with their Christianity in their Fellowship.

*Getting started with 'New Zealand Leadership Training for Christ' is really quite easy:* #1 - Get your Youth and Parents, Grand-Parents, Aunts & Uncles, basically Everybody in the Congregation that wants to serve, work and learn to come for a meeting about this opportunity.

ealand

eadersh

#2 - Take some time to download a copy of the *ENTRY/Event/Activity Form-NZLTC* pages or even complete detail copies of each Event/Activity at <u>www.NZLTC.org</u>. Don't worry if it seems like a lot of rules and writing, this will begin to serve as your guidebook on what to do next.

#3 - Start out by reading all the individual descriptions giving everyone an opportunity to talk and discuss the events. Then see who would want to participate and also help with each activity.

#4 - Let everybody know upfront that this will take Time, it will take Effort and it will take some Funding with supplies & snacks.

**#5** - Make sure everyone understands there is something of interest for Everybody with the chance to explore their God-given gifts & talents while growing as servants to hopefully bless their congregations now and in the future.

**#6** - Did I mention that this will take Time, it will take Effort and it will take some Funding with supplies & snacks. Just wanted to make sure that Everybody realizes upfront that this will take 'WORK' in order to "grow in Wisdom, Stature and in favor with God and man."

#7 – Pray, Pray, Pray. This is all about bringing all Christians and non-Christians not just a little closer, but a LOT CLOSER to our Heavenly Father through His Son Jesus Christ with the power of His Holy Spirit. Been looking for things to do? Need Fresh Ideas that explore all of church and Christianity? Heres your opportunity at <u>www.NZLTC.org</u>, so ......

Send out a Bulletin Announcement Setup a Meeting Day & Time

Print/Copy <DEADLINE CALENDAR> & Print NZLTC Rule Book from <u>www.NZLTC.org</u>

Print-out and Fill-in each Participant's ENTRY/Event/Activity form

ASK for Help & Signup Volunteers

Make your list of Questions that come up and Contact us at NZLTC for Answers. We are willing and able to personally come help you get started on your journey. Let us know how we can help get your group going and growing with a day or weekend visit. PRAY..., PRAY..., PRAY...

> Sincerely, Michael & Tammy Ritter – <u>tcocg@hotmail.com</u> church office 07 541 0388 or text 0220124251



'Leading to serve...' Current Theme Logo Design

Purpose: Promote Outreach/Communication of Participant's beliefs and faith using

creative media of Christian Logo design.

Procedure: • Complete all requirements and mail by February 28, 2014.

• Submit all individuals completing Current Theme Logo Design on this Form

Current Theme Logo Submission Form to registration by <u><DEADLINE></u> - <u>See <NZLTC DEADLINE CALENDAR> for Important Cutoff Dates</u>

**Rules:** 

- 1. This event MUST Interpret this year's NZLTC theme and is open to All Participants.
- 2. This MUST BE AN ORIGINAL work designed Entirely By the Participant. The Participant CANNOT copy or rework any design created by anyone else Design MUST be Original.
- Current Theme Logo Design Must be BLACK INK on WHITE PAPER.
- 4. The design dimensions must fit on A4 (8.5x11) size white paper.
- 5. The participant will create 1 design covering the Current Years NZLTC Theme.
  - Cover Sheet must be sent with the Theme Logo Design including:
    - a]- Participant Name(s) & Age(s)
    - b]- Congregation
    - c]- Title of Design
    - d]- Category of 'Current Theme Logo Design'.

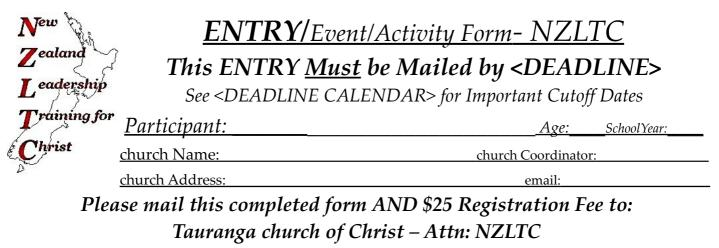
Awards: Gold, Silver, or Bronze will be awarded for completion of this event.

Book of Marthew Som October, 2013 Farranga New Zealand L eadership Training for Christ

'2013 Theme Logo Design'

Rules for all Events
One Submission Form per Congregation is to be completed & Mailed by **<DEADLINE>** 

<u>See <NZLTC DEADLINE CALENDAR> for Important Cutoff Dates</u> <u>All Events must be mailed or turned in by CUTOFF DATES</u>



P.O. Box 3069, Tauranga Greerton, 3142

I will be completing these <u>Challenge Events</u> during the year:			
101C }-Bible Reading	106C }-Serving Others		
102C }-Bulletin Board/Class Door	107C }-Song Learning		
103C }-Daily Prayer/Devotion	108C }-Signing for the Deaf		
104C }-Mentoring/Leadership	109C }-Bible Class Teaching		
105C }-Scripture Memory	110C }-Outreach/Mission/Evangelism		
	111C }-Worship Leadership		

I will be sending in **<u>Pre-Convention</u>** by August:

- \_\_\_211P }-Christian Writing/Essay \_\_\_212P }-Children's Book \_\_\_213P }-Christian Fiction \_\_\_214P }-Christian Poetry
- \_\_\_\_215P }-Radio/Audio Broadcast
- \_\_\_\_216P }-Multi-Media Presentation
- \_\_\_\_217P }-Christian Short Film

\_\_\_\_218P }-church Bulletin

- \_\_\_\_219P }-Song Writing
- \_\_\_\_220P }-Video Bible Drama
- \_\_\_\_221P }-Christian WEB Page
- \_\_\_\_222P }-Christian Card Design
- \_\_\_\_223P }-Quilts/Knitting
- \_\_\_\_224P }-Stitching/Sewing
- \_\_\_\_225P }-Christian Banner

# I will participate in these <u>Convention Events</u>:

 \_\_321 }-Sermon/Devo Delivery
 \_\_327 }-Puppets

 \_\_322 }-Bible Bowl
 \_\_328 }-Scrapbook

 \_\_323 }-Bible Quiz
 \_\_329 }-Translating/Interpreting

 \_\_324 }-Bible Reading
 \_\_330 }-Song Leading

 \_\_325 }-Christian Devotional Singing
 \_\_331 }-Christian Speech

 \_\_326 }-Live Modern Christian Drama
 \_\_332 }-Christian Art :

 \_\_Painting
 Photography
 \_\_Computer Graphics

 \_\_Pen&Ink
 String Art
 Pastels
 Sculpture
 Mixed Media

 Tauranga church of Christ – Greerton
 PO Box 3069
 1400 Cameron Road
 Tauranga, Greerton
 3142

church phone number 07 541 0388 Michael & Tammy Text number – 0220124251 Website: www.NZLTC.org Email: <u>tcocg@hotmail.com</u>

New Challenge Event/A	Activity Submission Fo	rm- l	NZLTC
Zealand Please use a Separate	-		
	IST be mailed or emailed by	0	
	ALENDAR> for Important		
church Address:	church Coo	email	
Please tick <u>only One Event</u> for ea	ach form suhmitted	eman	
This form covers Participants	•	<u>t</u> :	
101C }-Bible Reading	106C }-Serving O	thers	
102C }-Bulletin Board/Class Door	107C }-Song Lear		
103C }-Daily Prayer/Devotion	108C }-Signing for	0	Deaf
104C }-Mentoring/Leadership	109C }-Bible Teac		U U
105C }-Scripture Memory	110C }-Outreach/	Missi	on/Evangelism
	111C }- Worship I	Leader	rship
<u>Participant:</u>		Award:	•
1	G	S	В
2	G	S	В
3		S	В
4		S	В
5	G	S	В
6		S	В
7	G	S	В
8		S	В
9	G	S	В
10		S	В
11		S	В
12		S	В
13		S	B
14		S	В
15		S	В
16		S	В
17		S	В
18		S	B
19		S	B
20		S	B
21. <u>This Complete form MUST be</u>	G	S I INIES	В
<u>11115 Comptete jorni 141051 de</u>	munca of chinnen by <b>DLAD</b>		

See <DEADLINE CALENDAR> for Important Cutoff Dates

Tauranga church of Christ – Greerton - PO Box 3069 - 1400 Cameron Road - Tauranga, Greerton 3142church phone number 07 541 0388Michael & Tammy Text number – 0220124251Website: www.NZLTC.orgEmail: tcocg@hotmail.com

N <sup>ew</sup> Zealand Leadership Training for	<u>Pre-Convention Activ</u> Please use a Separate F ** ** ** See <deadline calen<br=""><u>MUST be Mailed/Postmarker</u> Submit Along with ALL Comp</deadline>	orm for Each Activ NDAR> for all Cu <u>d OR Hand-delivered b</u> leted Activity Materi	ity subi toff D <u>y <dea< u=""></dea<></u>	mitted 9 a t e s ** ** ** <u>DLINE&gt;</u> ies per Rules
9.10	rch Address:		en	nail:
	Please check only One Activity f	or each form submit	ted	
Th	is form covers Participants	in <u>Pre-Conventi</u>	<u>on :</u>	
211P	}-Christian Writing/Essay	218P }- <i>chur</i>	ch Bull	etin
212P	}-Children's Book	219P }-Song	Writin	Ig
213P	}-Christian Fiction	220P }-Vide	a Bible	Drama
214P	}-Christian Poetry	221P }-Chri	stian V	VEB Page
215P	}-Radio/Audio Broadcast	222P }-Chr	istian C	Card Design
216P	}-Multi Media Presentation	223P }- <b>Qui</b>	lts/Kni	tting
217P	}-Christian Short Film	224P }-Stite	ching/S	ewing
		225P }-Chr	istian B	Banner
<u>Partic</u>	ipant:		<u>Award:</u>	
1		G	S	В
2		G	S	В
2		C	C	D

20	G	S	В
19	_ G	S	В
18	G	S	В
17	G	S	В
16	G	S	В
15	G	S	В
14	G	S	В
13	G	S	В
12	G	S	В
11	G	S	В
10	G	S	В
9	G	S	В
8	_ G	S	В
7	G	S	В
6	_ G	S	В
5	_ G	S	В
4	G	S	В
3	G	S	В
2	G	S	В

# <u>MUST be Mailed/Postmarked OR Hand-delivered by <DEADLINE></u> \*\* \*\* \*\* See <DEADLINE CALENDAR> for all Cutoff Dates \*\* \*\*\*

Tauranga church of Christ - Greerton - PO Box 3069 - 1400 Cameron Road - Tauranga, Greerton 3142 Michael & Tammy Text number – 0220124251 church phone number 07 541 0388 Website: www.NZLTC.org Email: tcocg@hotmail.com



# 101C }-Bible Reading Challenge- 8-10 Yr Olds

Purpose:Opportunity for 8-10 yr olds to develop skills with vocal reading of Scripture.

Procedure:• Choose a reading from Old or New Testament for each participant.• Choose reading from a standard translation, no paraphrases.

 Complete the Bible Reading before convention, judged at the Student's home congregation. All Bible Readers are to be submitted on one Challenge Submission Form to registration by <<u>DEADLINE</u> -<u>See <NZLTC DEADLINE CALENDAR> for Important Cutoff Dates</u>

#### Rules:

- 1. A brief introduction is required. The entire presentation with introduction and scripture reading is not to be less than one minute or more than two minutes in length. Student's rating will be penalized for any time less than one minute or over two minutes. Therefore, aim for one minute and fifty seconds. After the two-minute time limit, the reader will be stopped.
- 2. The participant should not attempt to explain or interpret the passages. However, participants should place major emphasis on the actual Bible reading and not on prepared statements. The identification of the passage, the translation, and the setting of the passage together shall not exceed 20 seconds.
- 3. Participants will be penalized if the identification and introduction exceeds 20 seconds. Participants will also be penalized if they omit identification of the passage and translation. Memorization is neither required nor encouraged; your ability to read the passage is what is being judged.
- 4. Each participant to be rated by at least three judges.

#### Judging Criteria:

$Possible \to$	Exemplary	Competent	Developing
Content	Introduction effectively identified the passage, Bible translation and setting of the passage. Introduction did not exceed 20 seconds	Introduction was missing 1 of the 3 required elements or exceeded 20 second intro.	Introduction missing 2 of 3 required elements and exceeded 20 second intro.
Message	Main content of scripture reading was related to this year's theme.	Reference was made to this year's theme.	This year's theme could not be determined from reading.
Poise	Reader presented her/him self with confidence & was enthusiastic.	Reader sometimes confident showed enthusiasm.	Reader not confident or was too relaxed, slouched.
Posture	Reader stood straight with both feet firmly on the ground.	Reader sometimes stood straight with both feet firmly on the ground	Reader slouched or did not stand straight with both feet firmly on the ground.
Voice	Speaking was smooth, comfortable,natural – not read.	Speaking rate a little slow or sometimes fast.	Speaking rate was very slow or fast – uncomfortable.
Delivery	Pronunciation & articulation easy to understand. Used tone, volume & pauses to emphasize key points.	Pronunciation & Articulation more or less understandable. Vocal pauses a little distracting.	Pronunciation & articulation not very understandable. Vocal pauses frequent & distracting.
Gestures	Body movements and/or hand gestures enhanced msg.	Body movements and/or hand gestures did not enhance.	Body movements & hand gestures distracted from msg.
Personality	Good eye contact and watching audience.	Good eye contact some of the time.	Poor eye contact rarely or never looked at audience.
Attitude	Neatly attired & dressed.	Not neatly attired or dressed.	Attire/dress distracted.
Time Limit	Within time limits with intro 1-2 minutes.	Within time limits with intro 1-2 minutes.	Reading too short/long Not within 1-2 minutes with intro.
Overall Effectiveness	Very well done. I would like to hear another reading from this speaker.	Good reading, would listen to this speaker again.	Needs more practice time.

Rules for all Challenge Events

1. One Challenge Submission Form per Congregation is to be completed & Mailed by <DEADLINE> See <NZLTC DEADLINE CALENDAR> for Important Cutoff Dates



# **102C }-Bulletin Board Challenge**

**Purpose:** Develop abilities to use creative ideas/techniques to communicate a thought or theme. Procedure: • Complete all requirements by NZLTC Convention.

• At the convention, submit all individuals completing Bulletin Board Challenge on the Challenge Submission Form to Registration by < DEADLINE> -See <NZLTC DEADLINE CALENDAR> for Important Cutoff Dates

Rules: 1. All work MUST be done by Participant !!

2. A maximum of (3) Three students may work on one board.

- 3. The board must be displayed in a class room or other public area at the church building.
- 4. When assisting a teacher or ministry leader, the board can be about anything and does not need to be the idea or creation of the student.
- 5. A picture of any completed bulletin board may be brought to the convention for display. You are not required to bring a picture of any board.

#### **Minimum Award Standards :**

16 yrs Old and Older – One bulletin board on the theme and assist a teacher or ministry leader on a board. 13-15 yrs old – One bulletin board on the theme.

9-12 yrs old - Assist a teacher or ministry leader on a bulletin board.

#### Judging Criteria:

#### **Rules for all Challenge Events**

$\text{Possible} \rightarrow$	Exemplary	Competent	Developing
	Entry fits Board or Door.	Entry fits Board or Door.	Entry does not fit Board or Door.
Content	Assisted Teacher on bulletin board. Conveys NZLTC theme or Teacher's needs effectively.	Assisted Teacher on bulletin board. Conveys NZLTC theme or Teacher's needs effectively.	Did not assist Teacher on bulletin board. NZLTC theme lacking or Teacher's needs ignored.
Message	Main content of bulletin board was related to this year's theme. Text enhances message.	Main content of bulletin board referred to this year's theme.	Main content of bulletin board was Not related to this year's theme.
Outreach	Showed extremely good use to convey Gospel message in a bulletin board.	<u>Showed good use to convey</u> Gospel message in bulletin board.	Showed little use to convey Gospel message in a bulletin board.
Events	Very exceptional depiction of participants vision in relating information/events on board.	<u></u> Good depiction of participants vision in relating information/events on board.	Some depiction of participants vision in relating information/events on board.
Pictures	Very good use of pictures to convey message of board.	Good use of pictures to convey message of board.	Some use of pictures to convey message of board.
Delivery	Clear and Unique ideas & illustrations from bulletin board. Original thought that brings out inventiveness & creativity.	Good ideas & illustrations from bulletin board. Good thought bringing out inventiveness & creativity.	Some ideas & illustrations from bulletin board. Some thought put into bulletin board.
Attention	Thoughtful & orderly work complete details of board.	Good work helped with details of board.	Some work on details of board needs completion.
Neatness	Well arranged & crafted in giving the best.	Good arrangement and crafting to look neat.	Arranging and neatness need attention to detail.
Design	Elements arranged to draw viewer's eye to board for more.	Some elements arranged to draw viewer's eye to board.	Elements mismatched & confusing on board.
Colors & Textures	Use & blending of colors along with textures is skillful.	Good use & blending of colors along with textures.	Very little use & blending of colors or textures.
Overall Effectiveness	Very well done. Message communicated very effectively.	Good impact, message comes through visuals.	Needs more practice time.

See <NZLTC DEADLINE CALENDAR> for Important Cutoff Dates 2. All challenge events must be turned in to 'Registration' upon arrival at the Convention

New E
Zealand
L eadership
Training for
E Christ

**103C }-Daily Prayer/Devotional Challenge** 

**Purpose:** Develop the habit of daily Bible reading and prayer.

**Procedure:** • Complete all requirements by NZLTC Convention.

• At the convention, submit all individuals completing Daily Prayer/Devotional Challenge on the Challenge Submission Form to registration by <u><DEADLINE></u> -

#### See <NZLTC DEADLINE CALENDAR> for Important Cutoff Dates

Rules:1. This MUST be the Participants work ONLY !

2. The participant must read the Bible following a set plan. Two possible plans are outlined below. The Congregation Coordinator may develop additional plans.

3. The Participant must spend time in prayer each day and keep a journal of things they pray about. This journal will allow them to observe how the Lord works in their daily prayer life.

4. The Congregation Coordinator may produce a blank journal to aid the Students in this effort. Participants also may use a purchased journal

Awards:

Plan 1

16 yrs Old and Older Gold – Read 60 days in 63 total days Silver – Read 45 days in 47 total days Bronze – Read 30 days in 31 total days 15 yrs old and Younger Gold – Read 40 days in 43 total days Silver – Read 30 days in 32 total days Bronze – Read 21 days in 22 total days

Plan 2

16 yrs Old and Older Gold - 15 minutes a day 6 days a week for 3 consecutive months Silver - 15 minutes a day 5 days a week for 3 consecutive months Bronze - 15 minutes a day 4 days a week for 3 consecutive months

15 yrs old and Younger Gold - 10 minutes a day 5 days a week for 3 consecutive months Silver - 10 minutes a day 4 days a week for 3 consecutive months Bronze - 10 minutes a day 3 days a week for 3 consecutive months

Possible $\rightarrow$	Exemplary	Competent	Developing
	Daily plan 1	Daily plan 1	Daily plan 1
Vounder	Bible reading, Prayer & daily	Bible reading, Prayer & daily	Bible reading, Prayer & daily
	Journal notes for: 40 days over	Journal notes for: 30 days over	Journal notes for: 21 days over
	only 43 total days.	only 32 total days.	only 22 total days.
and Older	Bible reading, Prayer & daily	Bible reading, Prayer & daily	Bible reading, Prayer & daily
	Journal notes for 60 days over	Journal notes for 45 days over	Journal notes for 30 days over
	only 63 total days.	only 47 total days.	only 31 total days.

OR	Daily plan 2	Daily plan 2	Daily plan 2
15 yrs old and Younger	Bible reading, Prayer & daily Journal notes for: 10 minutes, 5 days a week for 3 consecutive months.	Bible reading, Prayer & daily Journal notes for: 10 minutes, 4 days a week for 3 consecutive months.	Bible reading, Prayer & daily Journal notes for: 10 minutes, 3 days a week for 3 consecutive months.
16 yrs Old and Older	Bible reading, Prayer & daily Journal notes for: 15 minutes, 6 days a week for 3 consecutive months.	Bible reading, Prayer & daily Journal notes for: 15 minutes, 5 days a week for 3 consecutive months.	Bible reading, Prayer & daily Journal notes for: 15 minutes, 4 days a week for 3 consecutive months.

#### Rules for all Challenge Events

1. One Challenge Submission Form per Congregation is to be completed & Mailed by <DEADLINE> See <NZLTC DEADLINE CALENDAR> for Important Cutoff Dates



104C }-Mentoring/Leadership Challenge

Purpose: Promote Leadership of older Participants in training of younger

# Participants.

Procedure:

• Complete all requirements by NZLTC Convention.

• At the convention, submit all individuals completing Mentoring/Leadership Challenge on the Challenge Submission Form to registration by <u><DEADLINE></u> -

See <NZLTC DEADLINE CALENDAR> for Important Cutoff Dates

Rules:

1. This event is open to 16 yrs Old and Older.

2. The participant shall lead a group of students in their training for the NZLTC Convention. The students led must be in the 15 yrs old and Younger .

3. The participant must meet with these students for a minimum of six sessions.

4. The participant will coach or co-coach a team event or three individuals preparing for an individual event. The Teen may work with an Adult, but must take the Major Mentor/Leadership role in the training. No more than three Mentor/Leaders may work together with one team.

5. The participant will work under the guidance of the Congregation Coordinator who will certify completion of this event. The Congregation Coordinator may further define these requirements for their local congregation.

Awards: Gold-(12 sessions), Silver-(9 sessions) or Bronze-(6 sessions) will be awarded for completion of this event.

#### Rules for all Challenge Events

1. One Challenge Submission Form per Congregation is to be completed & Mailed by **<DEADLINE>** <u>See <NZLTC DEADLINE CALENDAR> for Important Cutoff Dates</u> <u>2. All challenge events must be turned in to 'Registration' upon arrival at the Convention</u>



# **105C }-Scripture Memory Challenge**

Purpose: Promote the habit of memorizing scripture.
 Procedure:
 Memorize over 100 verses of scripture.
 Submit all Scripture Challenge entries on the Challenge Submission Form to registration by <<u>DEADLINE></u> - <u>See <NZLTC DEADLINE CALENDAR> for Important Cutoff Dates</u>

Rules:

1. Participants must learn over 100 suggested scriptures for the Current NZLTC years Bible Study Guide.

- 2. The student may use any translation except those referred to as paraphrased or condensed.
- 3. Memory work shall be quoted verbatim (within reason) to the chosen text.

4. The participant may use a list of scriptures during the sittings, but may have no other notes.

5. The Congregation Coordinator will specify one or more individuals to listen to students and verify their accomplishments. *This adult may not be related to the student.* He/she must certify that the student has memorized and recited 100 verses.

#### Awards:

Individual awards will be given to participants who memorize 100 verses and recite them at one of the following award levels:

16 yrs Old and Older Gold -- 100 verses at 1 sitting Silver -- 25 verses at 4 different sittings Bronze -- 10 verses at 10 different sittings 15 yrs old and Younger Gold -- 50 verses at 2 different sittings Silver -- 25 verses at 4 different sittings Bronze -- 10 verses at 10 different sittings

Suggested Scripture Challenge Verses

(Remember, your Congregation Coordinator can approve alternate verses)

# All Scripture Memory Challenge verses are on < NZLTC DEADLINE CALENDAR >

 Rules for all Challenge Events

 1. One Challenge Submission Form per Congregation is to be completed & Mailed by <DEADLINE>

 See <NZLTC DEADLINE CALENDAR> for Important Cutoff Dates

 2. All challenge events must be turned in to 'Registration' upon arrival at the Convention

New El	106C }-Serving Others Challenge
Zealand P I eadership	<b>Purpose:</b> Encourage Participants to make Christian service an integral part of their lives.
Training for	Procedure:• Complete all requirements by NZLTC Convention. • Confirm that students have completed all projects.
Christ	Submit all Serving entries on the Challenge Submission Form to registration by <u><deadline></deadline></u> - <u>See <nzltc calendar="" deadline=""> for Important Cutoff Dates</nzltc></u>

#### **Rules:**

1. Participants may choose from the following list of service projects or may create new ones. A major project such as a mission trip, VBS, work camp, letterboxing, etc. can count as a maximum of two projects but

must cover at least three separate days.

2.Pre-approval by the Congregation Coordinator is required for any projects added to the list below.

3.When creating their own projects, participants are encouraged to meet the needs of individuals, assist their immediate family, build up their church, or improve their community.

Suggested Project Descriptions for 15 yrs old and Younger:

Choose and Complete:

\_\_\_\_A. Spend one hour picking up trash somewhere in the community.

B. Write five notes of encouragement to shut-ins, those sick or ill, etc.

C. Help a shut-in from your congregation with chores at his/her home.

\_\_\_\_D. Work on a recycling project for at least one month and donate the money to a non-profit organization.

E. Write three letters to missionaries encouraging them in their work.

F. Read a book of the New Testament on tape to be given to a person who has difficulty reading.

G. At a cemetery in your community help with the never-ending fight against litter and weeds.

H. Contact a children's home and arrange to be a pen pal for one of the children. (Send at least six letters during a three-month period.)

\_\_\_\_I. Arrive early and set up for a church event that isn't related to the children's or youth ministries.

\_\_\_\_J. Bring three different friends to church.

K. Project Approved by Congregation Coordinator.

Suggested Project Descriptions for 16 yrs Old and Older:

Choose and Complete:

- \_\_\_\_A. Baby-sit free of charge for a total of ten hours.
- B. Locate a needy family and put together and deliver a "care package" of food, toys, etc. for them.
- C. Help three shut-ins from your congregation with chores at their home.
- \_\_\_\_D. Visit a local nursing home and read devotional literature or the Bible to the residents.
- E. Write ten sympathy notes to appropriate individuals or families.
- F. Write five notes of appreciation to Bible class teachers who have made a difference in your life.
- G. Volunteer ten hours to help church staff (i.e., maintenance, secretaries, or ministers).
- H. Volunteer to either pick up groceries for an elderly person or to take him/her shopping with you.
- I. Volunteer to work an hour a week for one month in the church library or workroom.
- J. Assist in a children's Bible class for one complete quarter or trimester.
- K. Make a quilt to be given to a child in a Children's Home.
- L. Make a bedroll for a homeless person.
- M. Make receiving blankets and diaper shirts for a hospital mission.
- N. Project Approved by Congregation Coordinator.

#### Awards:

There will be three levels of recognition in the 15 yrs old and Younger: Gold--10 projects Silver--8 projects Bronze -- 6 projects

There will also be three levels of recognition in the 16 yrs Old and Older: Gold--12 projects Silver--10 projects Bronze--8 projects

#### Rules for all Challenge Events

1. One Challenge Submission Form per Congregation is to be completed & Mailed by<DEADLINE> See <NZLTC DEADLINE CALENDAR> for Important Cutoff Dates

ealanc

# 107C }-Song Learning Challenge

**Purpose:** Encourage Learning of Song skills in Praising God in His church.

eadership aining for hrist

Procedure: • Choose a song to learn for each participant.

• Complete the Song Learning before coming to the convention, judged at the Student's home congregation. Challenge Song Learners are to be submitted on Challenge Submission Form at registration by DEADLINE>

# See <NZLTC DEADLINE CALENDAR> for Important Cutoff Dates

452 Standing On the Promises

463 I Know Who Holds Tomorrow

524 I know Whom I have Believed

528 I Know That MY Redeemer Lives

Rules:1. Participants will choose one new song to learn from the songs listed below.

2. Two stanzas (If a song has only one stanza, sing the song twice) and only two stanzas of the song are to be led.3. This Challenge Event is to be pitched properly AND lead with hand movements for tempo.

415 Each Step I Take

469 Faith Is the Victory

679 Tis So Sweet to Trust

The songs listed are from the "Songs of Faith and Praise," Howard Publishing Company. 406 Just a Closer Walk with Thee

18 Faithful Love	;
------------------	---

- 23 Our God, He Is Alive
- 41 Mighty is Our God
- 70 Ah, Lord God

72 Blessed Be the Lord God Almighty

97 I Sing Praises

226 Come, Thou Fount of Every Blessing

238 You Are the Song that I Sing

342 We Saw Thee Not 410 He Leadeth Me

680 Yes. Lord. Yes 915 Trust and Obey

Awards: Gold, Silver, Bronze or honorable mention will be given according to the judging criteria listed. **Judging Criteria:** 

$\text{Possible} \rightarrow$	Exemplary	Competent Inconsistent pitch of song.	Developing Usually not on pitch of song
	Correct pitch of song.		
	Correct tempo/rhythm.	Inconsistent tempo/rhythm.	Usually off tempo/rhythm.
Singing	Correct breath control.	Inconsistent breath control.	Not aware of breath control.
	Correct beat both verses.	Inconsistent beat both	Usually not on beat with
Dynamics	Dynamic marks in song were followed and used hand gestures to audience.	Dynamic marks in song were sometimes followed & used hand gestures sometimes.	Dynamic marks in song not followed and no hand gestures to audience.
Poise	Song Learner presented her/him self with confidence & was enthusiastic.	Song Learner sometimes confident showed enthusiasm.	Song Learner not confident or was too relaxed.
Posture	Song Learner stood straight with both feet firmly on the ground using appropriate hand movements.	Song Learner sometimes stood straight with both feet firmly on the ground & sometimes used hands.	Song Learner slouched or did not stand straight with both feet firmly on the ground & did not use hands.
Voice	Song was smooth, comfortable,natural, just right.	Song flowed with some missteps & distractions.	Singing rate was very slow or fast – uncomfortable.
Delivery	Pronunciation & articulation easy to understand. Used tone, volume & pauses to emphasize key points.	more or less understandable.	Pronunciation & articulation not very understandable. Vocal pauses frequent & distracting.
Gestures	Body movements and/or hand gestures enhanced song.	Body movements and/or hand gestures did not enhance.	Body movements & hand gestures distracted from song.
Personality	Confident,good eye contact & looking up often.	Some eye contact some of the time.	Poor eye contact rarely or never looked at audience.
Attitude	Neatly attired & dressed.	Not neatly attired or dressed.	Attire/dress distracted.
Transition	Moved well between verses & let audience know.	A little uncertain between verses, misstep with audience.	Not very confident, needs more training time.
Overall Effectiveness	Song Learner was effective & I would choose to be lead in more singing by this Learner.	Good Song Learner, would sing with this learner again.	Needs more practice time.

**Rules for all Challenge Events** 

1. One Challenge Submission Form per Congregation is to be completed & Mailed by <DEADLINE> See <NZLTC DEADLINE CALENDAR> for Important Cutoff Dates



108C }-Signing For the Deaf/hard of hearing Challenge

**Purpose:** Develop ability to interpret for the deaf/hard of hearing, while providing services to the deaf/hard of hearing to glorify God and

his church.

Procedure: • Insure participants get a complete and current copy of the event rules
 • Determine proper year division and level • Complete the Signing Challenge before coming to the convention, judged at the Student's home congregation. All Challenge Signers are to be submitted on one Challenge Submission Form turned in at registration by <<u>OEADLINE></u>

#### See <NZLTC DEADLINE CALENDAR> for Important Cutoff Dates

#### **Participant Rules:**

- 1. A participant may not watch other participants in the same event until he/she has completed his/her event.
- 2. No signs or coaching instructions can be given to the participant while performing.
- 3. A solid color blouse/shirt/dress contrasting with skin tone, sleeves should not extend past your wrists.

#### **Event Rules**

1. The participant will fingerspell name and fingerspell the selection being signed. On selections chosen by the judge, the participant will fingerspell the name and the selections chosen by the judges.

- 2. Ensure the version of the song follows the publication in this year's Signing Rules.
- 3. Once the judge has announced the selection, no changes will be made in the selection.

4. Participant may choose to bring and use a copy of the words for the song and/or scripture. Event

Coordinator will not provide words.

5. Ensure that the participant is ready to interpret the selections as described below.

#### Signing 1

Select 1 Song or 1 Scripture from the following Selections:

\*\*\*Words from "Songs of Faith and Praise" Howard Publishing Co. All verses are to be signed.

- 18 Faithful Love
- •41 Mighty Is Our God
- Ephesians 6:1-3 (NIV 1984)

#### Signing 2

Each participant will learn **ALL** of the following Songs and Scriptures. The judge will pick 1 song **AND** 1 scripture for the participant to sign.

\*\*\*Words from "Songs of Faith and Praise" Howard Publishing Co. All verses are to be signed.

- 469 Faith Is the Victory
- •452 Standing on the Promises
- •72 Blessed Be the Lord God Almighty
- Romans 1:16-17 (NIV 1984)
- Hebrews 11:1-3 (NIV 1984)

#### Signing 3

**Option A** - Each participant will learn all of the Songs and Scriptures in **Signing 1 and 2** prior to the song and scripture selected, a recorded 30 second introduction will be played prior to the beginning of the song. The participant will sign the introduction and then **1 song and 1 scripture as selected by the judges**. The introduction will not be scored, but this will allow you to experience interpreting unpracticed material without being penalized.

**! SAMPLE INTRODUCTION:** 

Good Morning and welcome to NZLTC signing for the deaf. We are happy you are here and hope you are blessed by this event. I will now sign a song and a scripture from the bible as directed by my judges. **\*\*THIS IS ONLY AN EXAMPLE!** The actual introduction will be different at the NZLTC convention.

Option B- Participant will interpret two minutes of Communion Thought SIMILAR to the ones included below and one Level 2 song selected by the judge.

#### Signing continued on page 2

#### SAMPLE COMMUNION THOUGHT

"This is the time in our worship when we look back to the cross and what Jesus did for each of us there. We think of the way HE suffered for our sins, the pain and agony that was caused by our thoughts and actions. We think of this bread, HIS body offered for us. As we eat this bread, let us remember that HE died so that we might live. HE suffered for our sins, so that we might not die a spiritual death. And as we drink from this cup, the cup containing the fruit of the vine, which represents his blood shed for us, let us remember that HIS blood covers our sins and makes us clean and pure in God's sight. Jesus died so that we would not have to be separated from God for eternity. But more importantly, Jesus rose so that we could live with HIM forever. As we participate in this Lord's Supper, let us think of all that means to us. By partaking of this feast, we remember Jesus' death and its significance for us until HE comes again to take us home to Heaven" **\*\*THIS IS ONLY AN EXAMPLE!** The actual communion thought will be different at the NZLTC convention.

#### Signing 4 Interpret a four-minute devotional thought on "Journey of Faith".

Judaina Categories Listed In Order of Importance

	Sudging Calegones Listed in Order of Importance			
S-1	S-2 S-3	3 S-4		
Preparation	Preparation	Vocabulary	Vocabulary	
Movement	Movement	Movement	Understandability	
Fingerspelling	Understandability	Preparation	Sign Clarity	
Understandability	Expression	Understandability	Movement	
Confidence	Confidence	Process	Process	
Expression	Fingerspelling	Confidence	Expression	
		Expression	Confidence	

#### Rules for all Challenge Events

One Challenge Submission Form per Congregation is to be completed & Mailed by <DEADLINE> <u>See <NZLTC DEADLINE CALENDAR> for Important Cutoff Dates</u>
 2. All challenge events must be turned in to 'Registration' upon arrival at the Convention

New Car	109C }-Bible Teaching Challenge
Zealand	<b>Purpose:</b> Encourage young people to learn creative Bible Teaching skills.
Leadership Training for	<ul> <li>Procedure: • Complete all requirements by NZLTC convention.</li> <li>• At the convention, submit all Teaching Challenge entries on the Challenge Submission Form to registration by <u><deadline></deadline></u> - <u>See <nzltc calendar="" deadline=""> for Important Cutoff Dates</nzltc></u></li> </ul>
P	Rules: 1. This is an individual event, not a team event.

2. The Participant should be at least three years older than the class he/she is teaching.

3. As a helper, the Participant must aid the teacher in preparing for the class. This would include things such as cutting out handwork, coloring and preparing visual aids, preparing artwork, etc.

4. As a helper and teacher, the Participant must aid the Teacher in preparing for the class and teach a small portion of the class such as the Bible lesson or the application story, etc.

5. As a **Teacher**, the Participant would be responsible for preparing for the class and teaching the whole class time.

6. Participants should complete these tasks with the same class. Participants are encouraged to complete these tasks within consecutive weeks.

#### Awards:

There will be three levels of recognition in the 15 yrs old and Younger:

Bronze – one class period as a helper and one class period as a helper and teacher (two weeks) Silver – two class periods as a helper and one class period as a helper and teacher (three weeks) Gold – two class periods as a helper and two class periods as a helper and teacher (four weeks)

There will be three levels of recognition in the 16 yrs Old and Older:

Bronze – one class period as a helper and one class period as a helper and teacher (two weeks) Silver – one class period as a helper and two class periods as a helper and teacher (three weeks) Gold – one class period as a helper, two class periods as a helper and teacher, and one class period as a teacher (four weeks)

**Rules for all Challenge Events** 

1. One Challenge Submission Form per Congregation is to be completed & Mailed by <DEADLINE> See <NZLTC DEADLINE CALENDAR> for Important Cutoff Dates 2. All challenge events must be turned in to 'Registration' upon arrival at the Convention

110C }-Outreach/Evangelism/Mission Challenge



**Purpose:** Provide opportunity for young people to share their faith with those searching.

Procedure: • Complete all requirements by the NZLTC convention. • At the convention, submit all individuals completing Outreach Challenge on the Challenge Submission Form to registration by <DEADLINE> -See <NZLTC DEADLINE CALENDAR> for Important Cutoff Dates

#### **Rules:**

- 1. The work MUST be done by the Participants.
- 2. Participants may choose from the following list of outreach projects, or may create new ones.
- 3. Pre-approval by the church coordinator is required for any project added to the list below

Suggested Projects:

- A. Teach or help with Vacation Bible School at your home church.
- B. Teach or help with a Vacation Bible School on a mission trip.
- C. Participate in a door knocking or letterboxing campaign for a local church.
- D. Receive training in or develop an evangelistic Bible study.
- E. Participate in a service mission trip, yard/garden cleanup, painting, repairs or fixup.
- F. Send Letters or Cards or make a personal visit to a church or class visitor.
- G. Invite 7 people to a worship or church youth event.
- H. Hold a practice Bible study with a parent or teacher.
- I. Lead a Bible study or devotional at your school, church or home.
- J. Give a Bible correspondence course (such as WBS).
- K. Help organize a youth rally designed to reach out into the community.
- L. Attend two missions planning meetings and/or a missionary presentation.
- M. Write five letters of encouragement to a missionary (You can receive up to 2 projects for this if you

write five or more letters to at least two active missionaries).

Awards:

There will be three levels of recognition in the 15 yrs old and Younger Gold - 6 projects Silver – 4 projects Bronze – 3 projects

There will be three levels of recognition in the 16 yrs Old and Older Gold – 8 projects Silver – 6 projects Bronze - 5 projects

#### **Rules for all Challenge Events**

1. One Challenge Submission Form per Congregation is to be completed & Mailed by <DEADLINE> See <NZLTC DEADLINE CALENDAR> for Important Cutoff Dates



111C}-Worship Leadership Challenge

Purpose: Encourage development and participation of Christian Men

in Leading Worship in Christ's church.

 Procedure:• Register and complete requirements as stated below.
 Check and Verify all Dates for <u>> Challenge Submission Deadline <</u> See <NZLTC DEADLINE CALENDAR> for Important Cutoff Dates



**Rules:**1. Participant is responsible for keeping a log of all descriptions, dates and times that He helps or leads in worship.

2. An Adult Christian Male shall mentor the participant in areas of worship.

3. The Adult Male Mentor will help coach the participant in different aspects of worship.

4. The Male Mentor will verify the places, times and descriptions of the Participant in worship.

5. Worship events can be regular Congregation Worship, Gospel meetings or special worship conducted at Nursing Homes, Vacation Bible Schools or Youth Group Devotionals.

6. Participants cannot use other NZLTC activities for this challenge. Bible Reading, Serving Others and Outreach are seperate Events/Activities and must be done as seperate event/activities.

Awards: Ratings and awards of gold, silver, bronze or honorable mention will be given according to the judging criteria listed.

#### Judging Criteria:

<b>Judging</b> ( Possible $\rightarrow$	Exemplary	Competent	Developing
15 yrs old and Younger	Choose from and Complete 3 of the Categories listed below:	Choose from and Complete 2 of the Categories listed below:	Choose from and Complete 1 of the Categories listed below:
15 yrs old and Younger	Prayer – lead prayer 4 times in Public Assembly. Song Leading – lead 2 times in Public Assembly. Scripture Reading – reads 3 times in Public Assembly. Preaching – deliver 1 lesson in Public Assembly.	Prayer – lead prayer 4 times in Public Assembly. Song Leading – lead 2 times in Public Assembly. Scripture Reading – reads 3 times in Public Assembly. Preaching – deliver 1 lesson in Public Assembly.	Prayer – lead prayer 4 times in Public Assembly. Song Leading – lead 2 times in Public Assembly. Scripture Reading – reads 3 times in Public Assembly. Preaching – deliver 1 lesson in Public Assembly.
Possible $\rightarrow$	Exemplary	Competent	Developing
16 yrs Old and Older	Choose from and Complete 7 of the Categories listed below:	Choose from and Complete 5 of the Categories listed below:	Choose from and Complete 4 of the Categories listed below:
16 yrs Old and Older	Prayer – lead prayer 4 times in Public Assembly. Song Leading - lead 3 times in Public Assembly. Scripture Reading – reads 3 times in Public Assembly. Preaching - deliver 2 lessons in Public Assembly.	Prayer – lead prayer 4 times in Public Assembly. Song Leading - lead 3 times in Public Assembly. Scripture Reading – reads 3 times in Public Assembly. Preaching - deliver 2 lessons in Public Assembly.	Prayer – lead prayer 4 times in Public Assembly. Song Leading - lead 3 times in Public Assembly. Scripture Reading – reads 3 times in Public Assembly. Preaching - deliver 2 lessons in Public Assembly.
16 yrs Old and Older	Lord's Communion – waits on the Lord's Table 4 occasions. Announcements – makes announcements 4 times. Translating/Interpreting - do 2 Bible classes & 2 Worships. Signing – Deaf Sign majority of 2 Worship services.	Lord's Communion – waits on the Lord's Table 4 occasions. Announcements – makes announcements 4 times. Translating/Interpreting - do 2 Bible classes & 2 Worships. Signing – Deaf Sign majority of 2 Worship services.	Lord's Communion – waits on the Lord's Table 4 occasions. Announcements – makes announcements 4 times. Translating/Interpreting - do 2 Bible classes & 2 Worships.
16 yrs Old and Older	Worship setup – Participant will plan a Worship assembly with	Worship setup – Participant will plan a Worship assembly with all phases of Worship, emphasize Lord's Communion in Worship. Subject to approval by Mentor and Congregational Leaders.	Worship setup – Participant will plan a Worship assembly with all phases of Worship, emphasize Lord's Communion in Worship. Subject to approval by Mentor and Congregational Leaders.

#### Rules for all Challenge Events

1. One Challenge Submission Form per Congregation is to be completed & Mailed by **<DEADLINE>** See **<NZLTC DEADLINE CALENDAR>** for Important Cutoff Dates



#### 211P }-Christian Essay

Purpose: Develop written communication skills in conveying Biblical ideas

#### Procedure:

 Write an article using the theme from the current year's NZLTC theme
 Mail three copies of the essay and one copy of the Preconvention Submission Form to the Event Coordinator on or before <u>> Pre-Convention Submission Deadline <</u> See <NZLTC DEADLINE CALENDAR> for Important Cutoff Dates

Rules:

1. The essay length shall be 250 to 500 words.

2. The essay shall be typewritten, doublespaced. For students 11 yrs old or younger, handwritten work is admissible. It must be, in the minds of judges, legible and neatly presented.

- 3. The essay shall start with the title of the essay, followed by the text.
- 4. Copies of an oratory speech will not be accepted as an essay.

5. A **Preconvention Submission Form** shall be attached to the front of each copy of the entry. (3 copies) 6. Cover Sheet must include: a]- Participant Name(s) & Age(s), b]- Congregation & #, c]- Title of Essay, d]- Category of 'Christian Essay'.

Awards: Gold, Silver, Bronze or honorable mention will be given according to the judging criteria listed.

**Note:** The criteria of Theme, Thesis Statement, Supporting Points, Conclusion, and Use of Scripture will be judged with greater merit and will have a greater effect on the award.

#### Judging Criteria:

$\frac{\text{Possible}}{\text{Possible}} \rightarrow$	Exemplary	Competent	Developing
Content & Grammar	Introduction set interest for reading rest of the essay. Transitions effective. Main points clear. Support materials for main points (Bible verses, facts, etc.) Good grammar throughout.	Introduction set interest for reading the rest of essay. Transitions not consistent. Main points vague. Support materials used little (Bible verses, facts, etc.) Grammar mistakes.	Introduction did not set interest for essay. Transitions not effective. Main points unclear. Support materials not used (Bible verses, facts, etc.) Grammar problems.
NZLTC Message	Main content of essay was related to this year's theme.	Reference was made to this year's theme.	This year's theme could not be determined from reading.
Personal	Use of personal stories worked well in essay.	Personal stories were appropriate within essay.	Personal stories did not seem appropriate where written.
Thoughts	Time and thought put into this writing.	Time and thought is evident.	More time and thought needed while writing.
Spelling	No spelling errors.	Minimal spelling errors.	Attention needed to proper spelling.
Planning	Organization is evident and strong.	Some organization evident.	Attention needed to organizing properly.
Essay Format	Correct Format per rules.	Format partially filled per rules.	Format not proper per rules.
Overall Effectiveness	Very well done. I would like to read another essay from this writer.	Good writing, would read another essay again.	Needs more writing/practice time.

#### Use of Materials Submitted to NZLTC

Ownership of work submitted to NZLTC as a part of NZLTC events, remains the property of the submitter. The participant authorizes the use of that material by NZLTC Board in any way that NZLTC may deem appropriate. This may include but is not limited to promotion, fund-raising, or training for the purpose of Christian leadership training of youth.

#### **Rules for all Pre-Convention Events**

1. One Pre-Convention Submission Form per Activity is to be completed & Mailed by **<DEADLINE>** See **<NZLTC DEADLINE CALENDAR>** for Important Cutoff Dates



#### 212P }-Christian Children's Book

Purpose: Encourage the use of creative writing and drawing in a Christian arena.

**Procedure:** Write a children's story that reflects the current year's NZLTC theme. • Label your work as fiction or non-fiction. • Deliver entries to the Children's Book desk by 10:00 a.m. Convention morning. • Pick up entries by 6 p.m. on Saturday Evening of the

Convention. • Provide one judge for every children's book entered.

**Rules:** 1. The story must be submitted in book form (bound with staples, thread, glue, etc.). Handwritten work is admissible if legible and neatly presented.

2. The story may be written in any form of fiction/non-fiction (e.g. mystery, action, humor, fable, etc) so long as it reflects the current year's NZLTC theme. The theme may be reflected anywhere in the story, climax or conclusion, so long as it is clearly and accurately taught or presented.

3. The story should use correct grammar (including spelling) and proper punctuation. It should also include elements appropriate for fiction/non-fiction, such as plot and character development.

4. Adult assistance should be mainly verbal. Adults may discuss the theme and its possible applications and make verbal suggestions on content and style. Adults may also note editorial corrections on the participant's written work.

5. Each participant may submit only one entry.

6. The book must be illustrated (drawing, cartoon, photographs, or computer-generated). All illustrations must be original work. It is unlawful to use copyrighted works.

7. This may be a team event, with one person may writing the story and the other illustrating. A team is limited to (2) Two people in this event.

8. Cover Sheet must include: a]- Participant Name(s) & Age(s), b]- Congregation & #, c]- Title of Book, d]- Category of 'Children's Book'.

Awards:Ratings and awards of gold, silver, bronze, or honorable mention will be given.

#### Judging Criteria:

$\underline{\qquad} Possible \rightarrow \\$	Exemplary	Competent	Developing
Content Theme	This year's theme was very clear and depicted well.	This year's theme was very clear and depicted well.	This year's theme not very clear and not depicted good.
	Bible story was taught accurately and well presented.	Bible story was taught accurately and well presented.	Bible story not presented very well.
Message	Main content of Children's Book was related to this year's theme.	Most content of Children's Book was related to this year's theme.	Some content of Children's Book was related to this year's theme.
Grammar	Correct grammar, including proper spelling throughout story.	Most grammar and spelling correct throughout story.	Some correct grammar and spelling throughout story.
Punctuation	Proper punctuation used properly through story and enhanced overall story.	Proper punctuation used through most of the story.	Some proper punctuation used in the story.
Color	Used descriptive words to create mental images.	Some descriptive words to help with mental images.	Few descriptive words in story.
Readability	Story very readable & targets proper age group. Plot flows easily, very good details,characters developed.	Readable story for proper age group. Plot flows with some missteps,characters partially developed.	Story not readable, unsure of proper age group. Plot confusing, few details, characters hard to understand.
Attention	Story grabs and holds the readers attention.	Story keeps the readers attention.	Story very hard to read.
Illustrations	Visual illustrations enhance story, adding to story.	Visual illustrations good, help with story.	Visual illustrations distract from story.
Format	Properly bound per rules.	Properly bound per rules.	Not bound per rules.
Submission	Properly labeled as fiction or non-fiction.	Properly labeled as fiction or non-fiction.	Not labeled as fiction or non- fiction.
Overall Presentation	Very well done. I would like to read another children's book from this writer/illustrator.	Nicely done. I would read another children's book from this writer/illustrator.	Needs more work. I would hesitate to read another children's book from this writer/illustrator.

#### **Rules for all Pre-Convention Events**

 One Pre-Convention Submission Form per Activity is to be completed & Mailed by <DEADLINE> See <NZLTC DEADLINE CALENDAR> for Important Cutoff Dates
 All Pre-Convention Activities must be submitted by Pre-Convention Cutoff Deadlines.



#### 213P }-Christian Fiction

**Purpose:** Encourages those who enjoy creative writing to use their skills in a Christian arena developing a make-believe story.

Procedure:• Write a short story that reflects the current year's NZLTC theme
 • Mail three copies of the essay and one copy of the Preconvention Submission Form to the Event Coordinator on or before <a href="https://www.pre-conventionSubmissionDeadlines">> Pre-ConventionSubmissionDeadline </a> See <NZLTC DEADLINE CALENDAR> for Important Cutoff Dates

#### Rules:

Include a heading to the front page of the story with student's name and year.
 The story should be type written, double-spaced with 1" margins, and three to five pages in length. For students sixth year or younger, handwritten work is admissible if legible and neatly presented. If handwritten

work is submitted, the story should be four to six pages in length. 3. The story may be written in any form of fiction (e.g., mystery, action, humor, fable, etc.) so long as it reflects the current year's NZLTC theme. The theme may be reflected anywhere in the story, climax, or conclusion, so long as it is clearly and accurately taught or presented.

4. The story should use correct grammar (including spelling) and proper punctuation.

5. The story should include elements appropriate for fiction, such as plot and character development.

6. Adult assistance should be mainly verbal. Adults may discuss the theme and its possible applications and make verbal suggestions on content and style. Adults may also note editorial corrections on the participant's written work.

7. Each participant may submit only one entry.

8. Cover Sheet must include: a]- Participant Name(s) & Age(s), b]- Congregation & #, c]- Title of Book, d]- Category of 'Christian Fiction'.

Awards:Ratings and awards of gold, silver, bronze or honorable mention will be given according to the judging criteria listed.

#### Judging Criteria:

$Possible \to$	Exemplary	Competent	Developing
Content & Grammar	Introduction set interest for reading rest of the fiction. Transitions effective. Main points clear. Support materials for main points (Bible verses, facts, etc.) Good grammar throughout.	Introduction set interest for reading the rest of fiction. Transitions not consistent. Main points vague. Support materials used little (Bible verses, facts, etc.) Grammar mistakes.	Introduction did not set interest for fiction. Transitions not effective. Main points unclear. Support materials not used (Bible verses, facts, etc.) Grammar problems.
NZLTC Message	Main content of fiction was related to this year's theme.	Reference was made to this year's theme.	This year's theme could not be determined from reading.
Personal	Use of personal stories worked well in fiction.	Personal stories were appropriate within fiction.	Personal stories did not seem appropriate where written.
Thoughts	Time and thought put into this writing.	Time and thought is evident.	More time and thought needed while writing.
Spelling	No spelling errors.	Minimal spelling errors.	Attention needed to proper spelling.
Planning	Organization is evident and strong.	Some organization evident.	Attention needed to organizing properly.
fiction Format	Correct Format per rules.	Format partially filled per rules.	Format not proper per rules.
Overall Effectiveness	Very well done. I would like to read another fiction from this writer.	Good writing, would read another fiction again.	Needs more writing/practice time.

#### Use of Materials Submitted to NZLTC

Ownership of work submitted to NZLTC as a part of NZLTC events, remain the property of the submitter. The participant authorizes the use of that material by the NZLTC Board in any way that NZLTC may deem appropriate. This may include but is not limited to promotion, fund-raising, or training for the purpose of Christian leadership training of youth.

#### Rules for all Pre-Convention Events

1. One Pre-Convention Submission Form per Activity is to be completed & Mailed by **<DEADLINE>** See **<NZLTC DEADLINE CALENDAR>** for Important Cutoff Dates



#### 214P }-Christian Poetry

**Purpose:**Develop ability to express spiritual feelings & thoughts in poetry & verse.

**Procedure:**• Write a poem that reflects the current year's theme.

• Mail three copies of the poem and one copy of the Preconvention Submission Form to

# the Event Coordinator on or before > Pre-Convention Submission Deadline <

#### See <NZLTC DEADLINE CALENDAR> for Important Cutoff Dates

Rules:

<sup>1</sup> 1. The poem may be written in any meter or rhythm. It does not have to rhyme. Poems that do rhyme can adhere to any rhyme scheme.

2. Poems shall start with a title line.

3. A Preconvention Submission Form shall be on the front of each entry.

4. Each poem shall be typewritten and shall not exceed one page. Do not use fancy fonts.

5. Adult assistance shall be essentially verbal. Adults may discuss the theme and possible poetic

applications, make verbal suggestions on content and style, and note editorial corrections on the participant's written work.

6. Only one poem per participant will be accepted.

7. Cover Sheet must include: a]- Participant Name(s) & Age(s), b]- Congregation & #, c]- Title of Poetry,

d]- Category of 'Christian Poetry'.

#### Awards:

Ratings and awards of gold, silver, bronze or honorable mention will be given according to the judging criteria listed.

#### Judging Criteria:

Possible $\rightarrow$	Exemplary	Competent	Developing
Content & Grammar	Creativity set interest for reading rest of the poem. Transitions effective. Main points clear. Support materials for main points (Bible verses, etc.) Good grammar throughout.	Creativity set interest for reading the rest of poem. Transitions not consistent. Main points vague. Support materials used little (Bible verses, etc.) Grammar mistakes.	Creativity did not set interest for poemTransitions not effectiveMain points unclearSupport materials not used (Bible verses, etc.) Grammar problems.
NZLTC Message	Main content of poem was related to this year's theme.	Reference was made to this year's theme.	This year's theme could not be determined from poem.
Poetry	Very effective use of poetry to express message.	Good use of poetry to express message.	Ok use of poetry to express message.
Thoughts	Time and thought put into writing this poem.	Time and thought is seen in this poem.	More time and thought needed while writing.
Spelling	No spelling errors.	Minimal spelling errors.	Attention needed to proper spelling.
Planning	Organization is evident and strong.	Some organization evident.	Attention needed to organizing properly.
Poem Format	Correct Format per rules.	Format partially filled per rules.	Format not proper per rules.
Overall Effectiveness	Very well done, Spiritually Encouraging. I would like to read another poem from this writer.	Good writing,spiritually written, would read another poem again.	<u>Needs</u> more spiritual thought with more writing/practice time.

**Use of Materials Submitted to NZLTC:** Ownership of work submitted to NZLTC as a part of NZLTC events, remains the property of the submitter. The participant authorizes the use of that material by NZLTC in any way that NZLTC may deem appropriate. This may include but is not limited to promotion, fund-raising, or training for the purpose of Christian leadership training of youth.

#### **Rules for all Pre-Convention Events**

1. One Pre-Convention Submission Form per Activity is to be completed & Mailed by **<DEADLINE>** <u>See <NZLTC DEADLINE CALENDAR> for Important Cutoff Dates</u>



215P }-Christian Radio/Audio Broadcast

**Purpose:** Encourage outreach through presentation of Biblical messages in audio medium.

Procedure: Participate as an individual or on a team A team is limited to three people.
 Record the audio broadcast on a CD or DVD. Complete all requirements by NZLTC
 Convention. At the convention, submit all individuals completing Broadcast Challenge on the Challenge Submission Form to Registration by <a href="https://www.complete.com">DEADLINE></a> -

#### See <NZLTC DEADLINE CALENDAR> for Important Cutoff Dates

## Rules:

1. For Radio Message, the participant's submission shall not be shorter than 60 seconds or longer than 5 Minutes.

- 2. Full credit will be awarded for completions within the time limit. A penalty may be assessed for
- performances above this limit. The voices in the message must be within time frame.
- 3. Background music, special effects, etc. are permissible.
- 4. No adult voices shall be on the tape, and student voices will be on the tape.
- 5. Submit only one Audio Broadcast per audiocassette or CD per envelope.
- 6. Include a typed script of the Audio Broadcast.
- 7. Label each tape with: Cover Sheet must include: a]- Participant Name(s) & Age(s), b]- Congregation & #,
- c]- Title of Book, d]- Category of 'Radio/Audio Broadcast'.

Awards:Gold, Silver, Bronze or honorable mention will be given according to the judging criteria.

# Judging Criteria:

Possible $\rightarrow$	Exemplary	Competent	Developing
Conint	Original & well written, script, interesting.	Not all of script was interesting or held attention.	Not interesting & did not hold attention.
Script Content	Believable dialog.	Believable dialog.	Dialog not believable.
	Clear characters.	Clear characters.	Characters not developed.
Message	Main content of broadcast was related to this year's theme.	Reference was made to this year's theme.	This year's theme could not be determined from film.
Poise	Members presented themselves with confidence & enthusiasm.	Members were sometimes confident & showed enthusiasm.	Members not confident or were too relaxed.
Presence	Connected well with audience. All lines well done & delivered.	Inconsistent connection with audience. Most lines done well & few missteps.	Did not connect well with audience. Read lines, lot of missteps.
Voice	Emotion was delivered using voice and sounds.	Little emotion delivered with voice and sounds.	Virtually no Emotion delivered with voice and sounds.
Delivery	volume & pauses to emphasize	Pronunciation & articulation easy to understand. Used tone, volume & pauses to emphasize key points.	Pronunciation & articulation easy to understand. Used tone, volume & pauses to emphasize key points.
Sounds	Sounds appropriate & really enhanced broadcast.	Sounds were alright for broadcast.	Sounds distracted from broadcast.
Time Limit	Within 5 minute time limit.	Within 5 minute time limit.	broadcast too short/long Not within 1-5 minutes.
Overall Effectiveness	Very well done. I would like to hear another broadcast from this group.	Some what interesting & uplifting,I might listen to a broadcast from this group again.	broadcast not very interesting, needs more practice time.

#### Use of Materials Submitted to NZLTC

Ownership of work submitted to NZLTC as a part of NZLTC events, remains the property of the submitter. The participant authorizes the use of that material by the NZLTC Board in any way that NZLTC may deem appropriate. This may include but is not limited to promotion, fund-raising, or training for the purpose of Christian leadership training of youth.

#### Rules for all Pre-Convention Events

 One Pre-Convention Submission Form per Activity is to be completed & Mailed by <DEADLINE> See <NZLTC DEADLINE CALENDAR> for Important Cutoff Dates
 All Pre-Convention Activities must be submitted by Pre-Convention Cutoff Deadlines.



eadersh

hrist

#### 216P }-Worship/Bible Class Multi Media Presentation

Purpose: Demonstrate creative/technical talents in creating a Multi Media presentation.At the convention, submit all individuals completing Broadcast Challenge on the

# Challenge Submission Form to Registration by <u><DEADLINE></u> -See <NZLTC DEADLINE CALENDAR> for Important Cutoff Dates

# aining for Procedure:

For Category A, create a presentation of activities from November through October.
For Category B, develop a presentation of a devotional thought based on the current year's theme; should be suitable for use in the corporate worship time or during personal devotions.
For Category C, the entry must be suitable for presentation at a Sunday

morning assembly.• Category D should tell a Bible stories that relates to the current year's theme.• The PowerPoint Presentation should be self-explanatory. You may provide additional descriptions of the pictures and a short narrative about the activities for the judges in a one-page attachment.• Record the MultiMedia Presentation on a CD/DVD to mail it to the coordinator.• Mail a CD/DVD to the Event Coordinator with all information on the title slide.

**Categories:**<u>Category A.</u> Scrapbook of your church's youth ministry for the past year or a Scrapbook of your church'spreparation and participation in NZLTC for the past year. <u>Category B</u>. Devotional Meditation based on this year's NZLTC theme. <u>Category C</u>. Songs and Sermon Notes centered on this year's NZLTC theme. <u>Category D</u>. Bible Story Telling using this year's NZLTC theme.

#### **Rules:**

1. Presentations must be not less than 6 slides or more than 14. The first slide <u>must</u> include participants' name(s) with their year(s), church name with church number, convention site, category, and copyright information. You must name your file with your team number.

2. The slides themselves and all features within the slide should advance automatically. The maximum time for the presentation is 7 minutes.

3. Due to the variety of fonts and features within Multi Media slides, presenters should check their presentation on different computers to ensure compatibility.

4. A maximum of (3) Three Participants may work on a presentation & may participate on only one team.5. The presentation will be judged at the level of the oldest participant.

Awards:Gold, Silver, Bronze, and honorable mention will be given according to the judging criteria listed. Judging Criteria:

Judying C			
Minimum slides per	9 to 11 Yrs old Aim for 6 to 8 slides	12 to 14 Yrs old Aim for 8 to 12 slides	15 Yrs old and Older Aim for 10 to 14 slides
Participant	Total slides	Total slides	Total slides
$\text{Possible} \rightarrow$	Exemplary	Competent	Developing
Message	slides & Content are spiritually uplifting.	Kind of complete. Theme partially throughout. slides &Content partially merge.	Inconsistent – slides & Content confusing, no clear message.
Language, Spelling, Grammar	All details of language, spelling, grammar, punctuation are used properly & correctly.	Some accuracy in use of language, spelling, grammar, punctuation ,some mistakes.	Number of errors in the language, spelling, grammar, punctuation.
Details	Enhanced content by accurate and appropriate details, pictures & captions.	Most content, but lacks some details or required slides per Year Group.	Greatly lacking in Content & details.
Visuals	Pictures,captions,drawings all relevant & explanatory.	Elements & captions are adequate to understand.	Very little elements or any captions – incomplete.
Ideas	Shapes,textures,colours & information add to overall slides.	Evidence of some design principles in overall slides.	Design lacking, kind of thrown together.
Content	Message & sentiment clearly understood by all viewers.	Message & sentiment somewhat understood by some viewers.	Message & sentiment confusing to viewers & unrelated.
Technical	slides all neatly made & consistently executed.	Shows inconsistent workmanship overall.	Contains careless design & workmanship.
Overall Effectiveness	Very well done. slides very creative & interesting. All elements clearly met.	Good slide elements some creative & interesting. Some elements kind of met.	OK, slides lack creativity & interest. Most elements are not met.

**Use of Materials Submitted to NZLTC:** Ownership of work submitted to NZLTC as a part of NZLTC events, remains the property of the submitter. The participant authorizes the use of that material by NZLTC in any way that NZLTC may deem appropriate. This may include but is not limited to promotion, fund-raising, or training for the purpose of Christian leadership training of youth.

#### **Rules for all Pre-Convention Events**

 One Pre-Convention Submission Form per Activity is to be completed & Mailed by <DEADLINE> See <NZLTC DEADLINE CALENDAR> for Important Cutoff Dates
 All Pre-Convention Activities must be submitted by Pre-Convention Cutoff Deadlines.



#### 217P }-Christian Short Film

Purpose: Provide those in the community of believers, and those in the larger community, with a dramatic presentation designed to encourage a faith response or to deepen existing faith.
 Process: Participate as an individual or team up to (6) Six. Create a theatrical script based on the current year's NZLTC theme, and act it out. Submission should be sent as a dvd.
 Short Film is not to be a filming of a drama intended to be preformed at the convention.
 Mail the Preconvention Submission Form and your DVD to Registration on or before

See <NZLTC DEADLINE CALENDAR> for Important Cutoff Dates .

#### **Rules:**

- 1. Maximum length of the Short Film is 20 minutes. Films that exceed the time limit will be penalized.
- 2. Background music, special effects, etc. are both permissible and strongly encouraged.
- 3. Include a typed script of the film presentation.

4. Each DVD must be labeled with the following documentation: Year and theme, Church name, NZLTC Church number, year level of oldest participant and Title of film, type of camera used, editing software, writer, director, camera operator, and editor.

5. Separate **Preconvention Submission Forms** for each film submitted. Failure to provide required documentation will affect your rating.

6. Participating groups may submit more than one entry, but each film submitted must be recorded on a separate DVD with pertinent documentation for the tape attached.

Awards: Gold, Silver, Bronze or honorable mention will be given according to the judging criteria listed. Judging Criteria:

Possible $\rightarrow$	Exemplary	Competent	Developing
Soriet	Original & well written, script, interesting.	Not all of script was interesting or held attention.	Not interesting & did not hold attention.
Script Content	Believable dialog.	Believable dialog.	Dialog not believable.
	Clear characters.	Clear characters.	Characters not developed.
Message	Main content of short film was related to this year's theme.	Reference was made to this year's theme.	This year's theme could not be determined from film.
Poise	Members presented themselves with confidence & enthusiasm.	Members were sometimes confident & showed enthusiasm.	Members not confident or were too relaxed.
Acting	Connected well with audience. All lines memorized & delivered.	Inconsistent connection with audience. Most lines memorized & few missteps.	Did not connect well with audience. Read lines, lot of missteps.
Voice	Emotion was delivered using voice and gestures.	Little emotion delivered with voice and gestures.	Virtually no Emotion delivered with voice and gestures.
Delivery	Pronunciation & articulation easy to understand. Used tone, volume & pauses to emphasize key points.	Pronunciation & articulation easy to understand. Used tone, volume & pauses to emphasize key points.	Pronunciation & articulation easy to understand. Used tone, volume & pauses to emphasize key points.
Props	Props appropriate & really enhanced story.	Props were alright for story.	Props distracted from story.
Visuals	Sets, backgrounds & sound effects enhanced story.	Sets, backgrounds & sound effects went along with story.	Sets, backgrounds & sound effects distracted from story.
Costumes	Costumes enhanced characters & story.	Costumes were ok for characters & story.	Costumes distracted from characters & story.
Time Limit	Within 20 minute time limit.	Within 20 minute time limit.	Short Film too short/long Not within 15-20 minutes.
Overall Effectiveness	Very well done. I would like to see/hear another short film from this group.	Some what interesting & uplifting,I might listen/watch a short film from this group again.	Short Film not very interesting, needs more practice time.

**Use of Materials Submitted to NZLTC:**Ownership of work submitted to NZLTC as a part of NZLTC events, remains the property of the submitter. The participant authorizes the use of that material by NZLTC in any way that NZLTC may deem appropriate. This may include but is not limited to promotion, fund-raising, or training for the purpose of Christian leadership training of youth.

**Rules for all Pre-Convention Events** 

1. One Pre-Convention Submission Form per Activity is to be completed & Mailed by **<DEADLINE>** See **<NZLTC DEADLINE CALENDAR>** for Important Cutoff Dates

New bit	
Zealand	Pro
L eadership	NZLT one c
Training for	<u>C</u>
e Charlest	Rules

#### 218P }-church Bulletin

**Purpose:** Encourages creative writing/design to communicate church

information/activities.

**Procedure:**• Create TWO different church bulletins with One that reflects the current year's NZLTC theme.• Include the Cover Sheet (in Rules below).• Mail Two copies of each bulletin and one copy of the Preconvention Submission Form to the Event Coordinatoron or before > <u>Pre-</u>

<u>Convention Submission Deadline <</u> <u>See <NZLTC DEADLINE CALENDAR> for</u>

Important Cutoff Dates . Do not place the copies in plastic covers or folders.• This can be an Individual or Team of (2) Two.

this can be an individual of Team of (2)

**Rules:1**. The bulletin must be created, designed, setup by the Participant or Team and Must be their own work.2. One bulletin Must reflect the current year's NZLTC theme. The theme may be reflected anywhere in the short message or daily thought so long as it is clearly and accurately presented.

- 3. Your 2nd bulletin can reflect the Congregation's local information/news.
- 4. The story should use correct grammar (including spelling) and proper punctuation.
- 5. Use a variety of creativity in different fonts, borders, pictures and spacing.
- 6. Required Information/details:
  - a) Title Heading (church name or bulleting name)
  - b) date Men serving in Worship
  - c) church identification:

Name, Logo, Address, Phone Number website

- d) Contact Information:
  - Minister's Name/Phone Number
  - Who/How to contact for more information
- e) Short Message/Weekly Thought

- f) Things to know before next Sunday Upcoming Events Weekly Schedule of Activities
- g) Welcome Visitors and Members
- h) Useful Information: Nursery? Children's Bible classes? Worship/class Times?
- i) Scriptures

-optional elements: Statement of Faith/Purpose, Graphics/Art, Sermon Notes/Outline, Prayer Requests 7. COVER SHEET must contain:

>Name >Age/SchoolYear >church name >church address/phone number

- >Name of Congregation Coordinator & email address
- >Type of equipment/program used: computer, typewriter, etc.
- >Printer: color/black&white, laser/inkjet/copier/duplicator/other

>Internet Sources used (Follow all Copyright laws, NO Plagerism, must be your own work)

Awards: Gold, Silver, Bronze or honorable mention will be given according to the judging criteria listed. Judging Criteria:

Sudying Citteria:			
$Possible \rightarrow$	Exemplary	Competent	Developing
Content	This year's theme was very clear and depicted well.	This year's theme was shown and depicted.	This year's theme was not clear nor depicted.
Theme	Both required Bulletins accurately and well presented.	Both required Bulletins accurately presented.	Both required Bulletins not totally defined.
Language	Correct grammar, including proper spelling throughout bulletin.	Most correct grammar, and proper spelling throughout bulletin.	Some correct grammar and spelling throughout bulletin.
Required information & details:	Title heading and date. Men serving in Worship. church identification. Contact information.	Most elements of required information & details within bulletins.	Some elements of required information & details within bulletins missing.
	Short message/thought. Next Sunday upcoming.	Most elements of required information & details within bulletins.	Some elements of required information & details within bulletins missing.
	Welcome Visitors/members Useful information. Scriptures.	Most elements of required information & details within bulletins.	Some elements of required information & details within bulletins missing.
Information	Bulletins grab and hold Visitors/readers attention.	Bulletin gives Visitors & readers most information.	Bulletin gives Visitors & readers some information.
Creativity	Original design is very fresh and innovative.	Design is good and interesting.	Design needs more thinking and detail in setup.
Format	Required details and proper information.	Most required details and proper information.	Some required details and information.
Submission	Proper Cover sheet and 2 complete, different bulletins.	Cover sheet and 2 different bulletins.	Cover sheet & only 1 of 2 required bulletins.
Overall Presentation	Very well done. I would enjoy reading these as a weekly bulletin.	Nicely done. I would read this weekly bulletin.	<u>Needs</u> more work. I would find it hard to get information from this bulletin.

**Use of Materials Submitted to NZLTC:** Ownership of work submitted to NZLTC as a part of NZLTC events, remain the property of the submitter. The participant authorizes the use of that material by NZLTC in any way appropriate. This may include but is not limited to promotion, fund-raising, or training for the purpose of Christian leadership training of youth.

<u>Rules for all Pre-Convention Events</u> 1. One Pre-Convention Submission Form per Activity is to be completed & Mailed by **<DEADLINE>** <u>See <NZLTC DEADLINE CALENDAR> for Important Cutoff Dates</u>

#### 219P }-Christian Song Writing



**Purpose:** Encourage the ability to express Spiritual Thoughts and Feelings in song form. **Procedure:** 

• Write an original Acappella composition relating to the current year's theme OR verses to be sung to the tune of an existing melody from the songs listed below. That is, write a song for voices only; do <u>not</u> include instrumental accompaniment; Do not send a sound recording... Mail three copies of the song or verses and one copy of the Preconvention Submission Form

#### to the Event Coordinator on or before <u>> Pre-Convention Submission Deadline <</u> <u>See <NZLTC DEADLINE CALENDAR> for Important Cutoff Dates</u>.

**Rules:**1. Write an original melody and original lyrics, OR verses to be sung to the tune of an existing melody from the songs listed below. The lyrics must adhere to this year's NZLTC theme.

You may, instead of writing original lyrics, set a scripture text to music, in which case you must note that fact on your title page.

2. When you have finished your composition, sing your song in someone else's hearing to be sure it is as singable as you think it is. Then try teaching it to someone.

3. Harmony is not required, although proper harmonic chords may enhance the composition. Two-part

harmony at least is encouraged in the older year levels. A composition will not be penalized for being

melody only. Improper harmonic chords may result in lower ratings.

4. No more than two Participants may work on a composition. It is intended that writers of both words and music be student participants.

5. Submit your entry on A4 paper. It is acceptable to write your scoring by hand or by using computer software. If you do not use preprinted staff paper, take extra care to make your work neat and readable.

6.Cover Sheet must include: a]- Participant Name(s) & Age(s), b]- Congregation & #, c]- Title of Song, d]- Category of 'Chistian Song Writing'.

Awards:Gold, Silver, Bronze or honorable mention will be given according to the judging criteria.

39 'Awesome Power' 62 'I Exalt Thee' 68 'Give Thanks' 116 'God Will Make a Way' Judging Criteria: 54 'We Bring the Sacrifice of Praise' 63 'I Will Call upon the Lord' 103 'He Has Made Me Glad' 171 'Above All Else'

$Possible \to$	Exemplary	Competent	Developing
Content & Grammar	Introduction set interest for listening to rest of song. Transitions effective. Main points clear. Good grammar throughout.	Introduction set interest for listening to rest of song. Transitions not consistent. Main points vague. Grammar mistakes.	Introduction did not set interest rest of song. Transitions not effective. Main points unclear. Grammar problems.
Message	Main content of song or verses was related to this year's theme.	Reference was made to this year's theme in song or verses.	This year's theme could not be determined.
Song -OR- Verses	Original song Composition. -OrOriginal verses.	Mostly original song. -OrMostly original verses.	Attention needed to Originality.
Song Arrangement	Notes/Melody very pleasing to listen to. Song is very comfortable to sing.	Notes/Melody pleasing to listen to. Song is comfortable to sing.	Notes/Melody uneasy to follow. Song is difficult to sing.
Lyrics	Lyrics original, fitting the melody extremely well.	Lyrics mostly original, sort of work with the melody.	Lyrics need help to fit the melody.
-OR- Added Verses	Verses original, fitting the melody extremely well.	Verses mostly original, sort of work with the melody.	Verses need help to fit the melody.
Sheet	Sheet score very readable and well done.	Sheet score mostly readable and neat.	Sheet score needs attention to detail.
Information	Very well organized and very easy to follow.	Mostly organized and easy to follow.	Information needs attention to detail.
Ease of Flow	Song or Verses message very easy to sing and flow.	Song or Verses message somewhat easy to sing and flow.	Needs attention to enhance message and flow.
Cover Information	Cover information contained all required elements.	Cover information contained some elements.	Cover information lacking or missing altogether.
Overall Effectiveness	Very well done. I would like to read/hear another song from this composer.	Good song/verses, would read/listen to this composer again.	Needs more practice time.

**Use of Materials Submitted to NZLTC-**Ownership of work submitted to NZLTC as a part of NZLTC events, remains the property of the submitter. The participant authorizes the use of that material by the NZLTC Board in any way that NZLTC may deem appropriate. This may include but is not limited to promotion, fund-raising, or training for the purpose of Christian leadership training of youth.

#### **Rules for all Pre-Convention Events**

 One Pre-Convention Submission Form per Activity is to be completed & Mailed by <DEADLINE> See <NZLTC DEADLINE CALENDAR> for Important Cutoff Dates
 All Pre-Convention Activities must be submitted by Pre-Convention Cutoff Deadlines.



#### 220P }-Christian Video Bible Drama

**Purpose:** Dramatize a Bible story illustrating the current year's NZLTC theme. **Procedure:•** Select an appropriate Bible story that illustrates the current year's NZLTC theme.• Create the script based on the scripture. Provide costumes, props, and student actors.• Record the play on a DVD,Submit the **Preconvention Submission Form** and your DVD on or before <u>> Pre-Convention Submission Deadline <</u>

# See <NZLTC DEADLINE CALENDAR> for Important Cutoff Dates

Rules:

1. The Bible drama stories are to be selected from either the Old or New Testament.

2. The video play must incorporate a dramatization of a Bible story that illustrates the current year's NZLTC theme. Additionally, it may include a modern-day application, if desired.

3. Maximum length of the Bible drama is 10 minutes. Dramas that exceed the time limit will be penalized.4. Each DVD shall be labeled with the following documentation:

Year and theme, Church name, NZLTC Church number, year level of oldest participant and Title of drama 5. Separate **Preconvention Submission Forms** for each drama submitted and script (including scripture references) of the drama. Failure to provide required documentation will affect your rating.

6. Participating groups up to Team of (6) Six may submit more than one entry, but each drama submitted must be recorded on a separate DVD with pertinent documentation for the drama attached.

7. All actors and narrators must be Participants up to Team of (6) Six.

8. Cover Sheet must include: a]- Participant Name(s) & Age(s), b]- Congregation & #, c]- Title of Essay, d]- Category of 'Christian Video Bible Drama'.

Awards:Gold, Silver, Bronze or will be given according to the judging criteria listed. Judging Criteria:

Possible $\rightarrow$	Exemplary	Competent	Developing
Script	Original & well written, script, interesting.	Not all of script was interesting or held attention.	Not interesting & did not hold attention.
Content	Believable dialog.	Believable dialog.	Dialog not believable.
	Clear characters	Clear characters	Characters not developed.
Message	Main content of Video drama was related to this year's theme.	Reference was made to this year's theme.	This year's theme could not be determined from drama.
Poise	Drama members presented themselves with confidence & enthusiasm.	Drama members were sometimes confident & showed enthusiasm.	Drama members not confident or were too relaxed.
Acting	Connected well with audience. All lines memorized & delivered.	Inconsistent connection with audience. Most lines memorized & few missteps.	Did not connect well with audience. Read lines, lot of missteps.
Voice	Emotion was delivered using voice and gestures.	Little emotion delivered with voice and gestures.	Virtually no Emotion delivered with voice and gestures.
Delivery	Pronunciation & articulation easy to understand. Used tone, volume & pauses to emphasize key points.	volume & pauses to emphasize	Pronunciation & articulation easy to understand. Used tone, volume & pauses to emphasize key points.
Props	Props appropriate & really enhanced story.	Props were alright for story.	Props distracted from story.
Visuals	Sets, backgrounds & sound effects enhanced story.	Sets, backgrounds & sound effects went along with story.	Sets, backgrounds & sound effects distracted from story.
Costumes	Costumes enhanced characters & story.	Costumes were ok for characters & story.	Costumes distracted from characters & story.
Time Limit	Within 10 minute time limit.	Within 10 minute time limit.	Drama too short/long Not within 8-10 minutes.
Overall Effectiveness	Very well done. I would like to see/hear another drama from this group.	Some what interesting & uplifting,I might listen/watch this group again.	Drama not very interesting, needs more practice time.

**Use of Materials Submitted to NZLTC:** Ownership of work submitted to NZLTC as a part of NZLTC events, remains the property of the submitter. The participant authorizes the use of that material by NZLTC in any way that NZLTC may deem appropriate. This may include but is not limited to promotion, fund-raising, or training for the purpose of Christian leadership training of youth.

#### Rules for all Pre-Convention Events

 One Pre-Convention Submission Form per Activity is to be completed & Mailed by <DEADLINE> See <NZLTC DEADLINE CALENDAR> for Important Cutoff Dates
 All Pre-Convention Activities must be submitted by Pre-Convention Cutoff Deadlines.



#### 221P }-Christian Web Page

 $\gamma$  **Purpose:** Encourage creative and technical talents in the creation of an Internet Web site. **Procedure:** • Create a web site on the Internet.

• Send an e-mail to the Web Page Coordinator that contains name(s), church name, church number, convention site, year(s), and complete URL for the site with a list of pages or URLs within the site that are to be judged.

Rules:

1. The entry must reflect the current year's NZLTC theme.

2. The site shall be of a format that is generally accessible to most users of the Internet. Each site may consist of one or more pages with links from the site to the individual

pages. 3. Sites may be linked, but the participant must specify exactly which URLs are to be judged.

4. The site shall be the work of the participants only. A maximum of (3) Three students may work on an entry.

Awards: Gold, Silver, Bronze, or honorable mention will be given according to the judging criteria listed.

#### **Judging Criteria:**

Minimum	<u>9 to 11 Yrs old</u>	<u>12 to 14 Yrs old</u>	15 Yrs old and Older
Pages per	Aim for 3 or more pages	Aim for 5 or more pages	Aim for 7 or more pages
Participant	Total Pages	Total Pages	Total Pages

$Possible \rightarrow$	Exemplary	Competent	Developing
Message	Pages & Content are spiritually uplifting.	Kind of complete. Theme partially throughout. Pages &Content partially merge.	Inconsistent – Pages & Content confusing, no clear message.
Language, Spelling, Grammar	All details of language, spelling, grammar, punctuation are used properly & correctly.	Some accuracy in use of language, spelling, grammar, punctuation ,some mistakes.	<u>Number of errors in the</u> language, spelling, grammar, punctuation.
Details	Enhanced content by accurate and appropriate details, pictures & captions.	Most content, but lacks some details or required pages per Year Group.	Greatly lacking in Content & details.
Visuals	Pictures,captions,drawings all relevant & explanatory.	Elements & captions are adequate to understand.	Very little elements or any captions – incomplete.
Ideas	Shapes,textures,colours & information add to overall pages.	Evidence of some design principles in overall pages.	Design lacking, kind of thrown together.
Content	Message & sentiment clearly understood by all viewers.	Message & sentiment somewhat understood by some viewers.	Message & sentiment confusing to viewers & unrelated.
Technical	Pages all neatly made & consistently executed.	Shows inconsistent workmanship overall.	Contains careless design & workmanship.
Overall Effectiveness	Very well done. Pages very creative & interesting. All elements clearly met.	Good page elements some creative & interesting. Some elements kind of met.	OK, pages lack creativity & interest. Most elements are not met.

#### Use of Materials Submitted to NZLTC

Ownership of work submitted to NZLTC as a part of NZLTC events, remains the property of the submitter. The participant authorizes the use of that material by NZLTC in any way that NZLTC may deem appropriate. This may include but is not limited to promotion, fund-raising, or training for the purpose of Christian leadership training of youth.

#### **Rules for all Pre-Convention Events**

1. One Pre-Convention Submission Form per Activity is to be completed & Mailed by **<DEADLINE>** See **<NZLTC DEADLINE CALENDAR>** for Important Cutoff Dates



hrist

#### 222P }-Christian Card Design

**Purpose:** Encourage thoughtful, creative writing/design in Christian outreach. Procedure: • Create Handmade Cards that reflect the current year's NZLTC theme for appropriate occassions. • Deliver entries to the Christian Card Design desk by 10:00 a.m., Saturday. • Pick up entries by 6 p.m. on Saturday.

#### Rules:

1. All Cards must be handmade, computer use is limited to printing of words for Cover/Sentiment inside. Handwritten messages must be legible and neatly presented. 2. All Cards must have Cover design/writing with an appropriate message inside along with a complimenting scripture verse or verses reflecting the current year's NZLTC theme.

3. The Cover and Message must be appropriately Christian in content.

4. Dimensions of Cards are to be no smaller than 3x5inches when folded and no larger than 8x10inches when folded.

5. All drawings, decorations, pictures, paintings must compliment the Cover/message.

6. The Cards should be made from white or light colored card or cover paper. All illustrations must be original work. It is unlawful to use copyrighted works.

7. All Required Cards must be made for the following categories: 12 to 14 yrs old (4 total Cards)

- 9 to 11yrs old (3 total Cards)
  - 1. Birthdav
  - 2. Get Well

- 1. Birthday
- 2. Get Well
- 3. Encouragement
- 3. Encouragement
- 4.Sympathy
- 15 yrs old and Older(5 total Cards)
  - 1. Birthday
  - 2. Get Well
  - 3. Encouragement
  - 4.Sympathy 5. Missed You Last Sunday

Awards: Gold, Silver, Bronze, or honorable mention will be given according to the judging criteria listed.

#### **Judging Criteria:**

$Possible \to$	Exemplary	Competent	Developing
Message	Cover & inside content are spiritually uplifting.	Kind of complete. Theme partially throughout. Cover & inside content partially merge.	Inconsistent - Cover & inside content confusing, no clear message.
Language, Spelling, Grammar	All details of language, spelling, grammar, punctuation are used properly & correctly.	Some accuracy in use of language, spelling, grammar, punctuation ,some mistakes.	Number of errors in the language, spelling, grammar, punctuation.
Details	Handmade in all & making enhanced by accurate and appropriate details, pictures & captions.	Handmade part covered, but does lack some details or required cards per Year Group.	Most details of cards not handmade & greatly lacking in details.
Visuals	Pictures,captions,drawings all relevant & explanatory.	Elements & captions are adequate to understand.	Very little elements or any captions – incomplete.
ldeas	Shapes,textures,colours & information add to overall cards.	Evidence of some design principles in overall cards.	Design lacking, kind of thrown together.
Content	Card sentiment clearly understood by all viewers.	Card sentiment somewhat understood by some viewers.	Card sentiment confusing to viewers & unrelated.
Craftsmanship	Cards all neatly made & consistently executed.	Shows inconsistent workmanship overall.	Contains careless design & workmanship.
Overall Effectiveness	Very well done. Cards very creative & interesting. All elements clearly met.	Good card elements some creative & interesting. Some elements kind of met.	OK, cards lacks creativity & interest. Most elements are not met.

**Rules for all Pre-Convention Events** 

1. One Pre-Convention Submission Form per Activity is to be completed & Mailed by <DEADLINE> See <NZLTC DEADLINE CALENDAR> for Important Cutoff Dates



# 223P }-Christian Quilts/Knitting

**Purpose:** Promote Personal Giving in Personal Outreach to Others. Procedure: • Complete all requirements by NZLTC Convention.

• At the convention, submit all individuals completing Quilts/Knitting on the Challenge Submission Form to registration by Challenge Submission Form -See <NZLTC DEADLINE CALENDAR> for Important Cutoff Dates

1. This event is open to all Participants.

- 2. The participant shall make a Handmade Quilt of clothe materials or knitting.
- 3. The participant must complete at least One (1) Quilt or One (1) Knitted throw to be given to a non-Christian.
- 4. The Quilt or Throw must include at least One (1) Scripture verse on surface of gift...
- 5. The Quilt or Throw must be minimum size of 1 meter by 1 meter or Larger.
- 6. Clothe Label attached must include: a]- Participant Name(s) & Age(s), b]- Congregation & #, c]- Title of Quilt.

Awards: Gold, Silver or Bronze will be awarded for completion of this event.

#### Examples from "Quake Comforter's" and "Stitching Servants"



#### 'Knitted Squares & Cloth Strips'



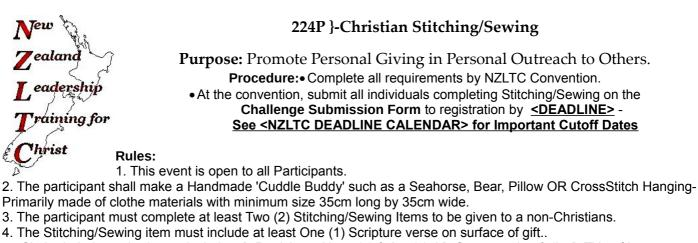


'Long Strips Joined'



'Crazy Quilting Pieces'

Rules for all Challenge Events One Challenge Submission Form per Congregation is to be completed & Mailed by <DEADLINE> 1. See <NZLTC DEADLINE CALENDAR> for Important Cutoff Dates 2. All challenge events must be turned in to 'Registration' upon arrival at the Convention



5. Clothe Label attached must include: a]- Participant Name(s) & Age(s), b]- Congregation & #, c]- Title of Item.

Awards: Gold, Silver or Bronze will be awarded for completion of this event.

Examples from "Quake Comforter's" and "Stitching Servants"

Patterns can be requested from NZLTC.



'Seahorse'

'Bear'

**Rules for all Challenge Events** One Challenge Submission Form per Congregation is to be completed & Mailed by <DEADLINE> 1. See <NZLTC DEADLINE CALENDAR> for Important Cutoff Dates 2. All challenge events must be turned in to 'Registration' upon arrival at the Convention



### 225P }-Christian Banner

**Purpose:** Develop the ability to use creative ideas and techniques to communicate a Biblical thought or theme making a clear point and illustrate the current year's NZLTC theme.

#### Procedure:

 Complete all requirements by NZLTC Convention.
 At the convention, submit all individuals completing Banner Challenge on the Challenge Submission Form to Registration by <u><DEADLINE></u> -<u>See <NZLTC DEADLINE CALENDAR> for Important Cutoff Dates</u>

#### Rules:

- 1. All work MUST be done by Participant !!
- 2. A maximum of (3) Three students may work on one Banner.
- 3. The banner must be displayed in a class room or other public area at the church building.
- 4. The banner will be no larger than 1 meter by 2 meters (three feet by six feet).
- 5. Banners are to be made primarily of cloth materials, with all lettering of cloth decorations can be anything.

#### Judging Criteria:

$\underline{ Possible} \rightarrow$	Exemplary	Competent	Developing
Content	Entry fits banner (3ft x 6ft). (1m x 2m)	Entry fits banner.	Entry does not fit banner.
	Conveys NZLTC theme or rules effectively.	Conveys NZLTC theme or rules effectively.	NZLTC theme lacking or rules ignored.
Message	Main content of banner was related to this year's theme. Text enhances message.	Main content of banner referred to this year's theme.	Main content of banner was Not related to this year's theme.
Outreach	Showed extremely good use to convey Gospel message in a banner.	Showed good use to convey Gospel message in banner.	Showed little use to convey Gospel message in a banner.
Events	Very exceptional depiction of participants vision in relating information/events on banner.	Good depiction of participants vision in relating information/events on banner.	Some depiction of participants vision in relating information/events on banner.
Elements	Very good use of elements to convey message of banner.	Good use of elements to convey message of banner.	Some use of elements to convey message of banner.
Delivery	Clear and Unique ideas & illustrations from banner. Original thought that brings out inventiveness & creativity.	Good ideas & illustrations from banner. Good thought bringing out inventiveness & creativity.	Some ideas & illustrations from banner. Some thought put into banner.
Attention	Thoughtful & orderly work complete details of banner.	Good work helped with details of banner.	Some work on details of banner needs completion.
Neatness	Well arranged & crafted in giving the best.	Good arrangement and crafting to look neat.	Arranging and neatness need attention to detail.
Design	Elements arranged to draw viewer's eye to banner with detail.	Some elements arranged to draw viewer's eye to banner.	Elements mismatched & confusing on banner.
Colors & Textures	Use & blending of colors along with textures is skillful.	Good use & blending of colors along with textures.	Very little use & blending of colors or textures.
Overall Effectiveness	Very well done. Message communicated very effectively.	Good impact, message comes through visuals.	Needs more practice time.

#### Rules for all Challenge Events

One Challenge Submission Form per Congregation is to be completed & Mailed by <DEADLINE>
 <u>See <NZLTC DEADLINE CALENDAR> for Important Cutoff Dates</u>



### 321}-Sermon/Devo Delivery

**Purpose:** Develop opportunities for Christian Men to explore their talents

in preaching the Gospel in Worship, Youth Gatherings or Outreach. **Procedure:**•Be certain that their Speakers are registered and complete their Sermon Preparation.•Have each Speaker at the proper room before the event begins.



Rules:1. Each Sermon shall be related to the current year's theme.

2. Sermons shall be nine to twelve minutes in length. Full credit will be awarded for completions within the time limit. A penalty may be assessed for sermons above or mite

#### below the time limits.

3. Parent or coach's involvement in the preperation and writing of the sermon will differ as participants grow and develop. It is permissible for parents or coaches to assist younger participants. However, it is expected that participants will be heavily involved. Work should primarily be that of the participants, let them decide on their own content – just guide them. All work should be researched and written by the participant. Church coordinators and parents will be expected to set the example for participants by enforcing this principle. 4. Compute graphics, projectors, etc., will NOT be allowed – this is vocal presentation.

5. Note cards will be allowed. Consideration will be given to participants who demonstrate thorough preparation by memorizing their material.

6. Another speaker may NOT repeat a sermon.

7. Spectators may not enter or leave the room while participants are speaking. Any video or audio equipment must be set up prior to the event, and must be stationary.

8. Judges may not know the participant they are evaluating.

Awards:Gold, Silver, Bronze or honorable mention will be given according to the judging criteria listed.

$\text{Possible} \rightarrow$	Exemplary	Competent	Developing
Content & Grammar	Introduction set interest for listening to rest of sermon. Transitions effective. Main points clear. Support materials for main points (Bible verses, facts, etc.) Good grammar throughout.	Introduction set interest for listening to rest of sermon. Transitions not consistent. Main points vague. Support materials used little (Bible verses, facts, etc.) Grammar mistakes.	Introduction did not set interest for rest of sermon. Transitions not effective. Main points unclear. Support materials not used (Bible verses, facts, etc.) Grammar problems.
Message	Main content of sermon was related to this year's theme. Relates Christianity today.	Reference was made to this year's theme. Relevant to Christians	This year's theme could not be determined from reading. somewhat relevant to today.
Poise & Posture	Presented himself with confidence & was enthusiastic.	Participant sometimes confident, showed enthusiasm.	Participant not confident or was too relaxed.
Posture Language Colour	He stood straight with both feet firmly on the ground. Used descriptive words to create images & attitudes.	He sometimes stood straight feet on the ground. Descriptive words used at times in sermon.	He slouched or did not stand straight, moved feet a lot. Descriptive words caused confusion during sermon.
Voice	Speaking was smooth, comfortable,natural – not read.	Speaking rate a little slow or sometimes fast.	Speaking rate was very slow or fast – uncomfortable.
Delivery & Grammar	His Pronunciation & articulation easy to understand. He used tone, volume & pauses to emphasize key points.	His Pronunciation & Articulation more or less understandable. His vocal pauses a little distracting.	<u>His pronunciation &amp;</u> articulation not very understandable. His vocal pauses frequent & distracting.
Gestures	Body movements and/or gestures enhanced sermon.	Body movements and/or gestures did not enhance.	Body movements & gestures distracted from talk.
Personality	Good eye contact and watching audience.	Good eye contact some of the time.	Poor eye contact, rarely or never looked at audience.
Attitude	Neatly attired & dressed.	Not neatly attired or dressed.	Attire/dress distracted.
Time Limit	Within time limits of 9 – 12 minutes.	Within time limits of 9 – 12 minutes.	sermon too short/long Not within 9 – 12 minutes.
Overall Effectiveness	Very well done. I would like to hear another sermon from this speaker. Edified and challenged.	Good sermon, would listen to this speaker again. Interesting points made.	Needs more practice time. Some good comments made.

## 322 }-Bible Bowl



Purpose: Challenge students to achieve in-depth knowledge of God's Word.

### Procedure:•

• Select one Adult scorer for each (5) Five Bible Bowl Participants.

The study material for Bible Bowl is on NZLTC Title Page & <DEADLINE CALENDAR>.
All questions will be drawn from the text of The Holy Bible, New International Version, Copyright 1973, 1978, and 1984 by International Bible Society. Any information in the text may be asked, and some questions may cover information from

more than one verse. • The Bible Bowl Event is a tournament consisting of three rounds. • Scores in all rounds will be used to determine individual awards.

#### **Rules:**

1. A congregation may enter any number of Participants.

2. Game time is forfeit time.

3. Participants may have no materials on their tables during the event.

4. Participants will sit toward the front of the room. The audience will be seated in the back of the room.

5. Spectators are not allowed to enter or leave the room during the event. Spectators are allowed no speaking privileges regarding an event.

#### Questions:

1. All questions are objective, calling for specific facts, order of events, or chapter locations. Questions will not call for interpretation. Each question will have a Scripture reference. Questions are taken from the text of the Bible, *not* a study guide. NZLTC does not endorse, recommend, or utilize any study guide.

2. The Quizmaster will read each question aloud one time only.

3. If the Quizmaster or any Scorer hears an answer spoken by anyone, the question will be voided. No substitute question will be asked.

4. If a question is disqualified by spoken answer or by protest, credit on that question will be given to all participants.

5. After play has started, a participant will be disqualified for talking.

#### Answers:

1. After the reading of each question, each participant will have fifteen seconds to think about his answer,

2. the participant will then blackout his/her answer,

3.the Quizmaster will read the next question.

#### **Protests:**

1. All protests will be lodged with the floor judge at the back of the event area.

2. Protests are received only from Adult Coaches.

3. Protests are to be made at the end of the round in question. After the Quizmaster's protest closure at the end of a round, no protests will be heard concerning that round.

#### **Bible Bowl Tournament:**

1. No Participant is ever eliminated from any Bible Bowl round; all Participants take all quizzes.

2. There will be three rounds of 50 questions each. Breaks will occur between rounds and not during them.

3. The scores in each Round will be compared to determine the Overall award level.

#### Awards:

Individual Bible Bowl Awards are determined by the score of the individual Participant in all 3 rounds.

Gold – 90% - 100% of the top score

Silver – 80% - 89% of the top score

Bronze – 50% - 79% of the top score

## 323 }-Bible Quiz



**Purpose:** Challenge students in achieving in-depth knowledge of God's Word.

**Procedure:** Read and understand rules for the current year.

Enter teams consisting of one to five members in the Year level of the oldest member.
Be certain that their teams are registered for Bible Quiz.

**Pre-Event:**• The subject of study for the Bible Quiz will be Current Years Theme The text of **The Holy Bible, New International Version, Copyright 1984 by International Bible Society**, *including all footnotes*, will be the source of all quiz questions and answers.

#### Event:

#### 1. Team Requirements:

a. A congregation may enter any number of teams.

b. Each team (1 to 5 members) must be entered in the year level of the oldest member. A team member may participate in a year level above, but not below, his own year level.

c. To check in at the session, a Team must have the following:

1) All Team members

2) The Adult facilitator that the Team is providing for the Bible Quiz event.

3) The Team's completed yellow Team sheet with the names of the Team members listed.

d. No substitutions will be allowed during the event. Team members must participate on the same Team throughout the entire event.

e. If a Team member misses the beginning of a round, the Team must participate without them for that round. No substitution is allowed. They may participate in the next round.

#### 2. Space:

a. The quiz will be administered in an area with table space and chairs for each team.

- b. Teams from the same congregation may not share a table.
- 3. Bibles:

a. Biblical texts may be marked in any way desired.

b. Photocopies of the Biblical text are allowed but no papers may be added to the text, and extra papers must be removed. Writing/listings on the back of a photocopied text is considered extra paper.

c. No helps, other than the text of the Bible may be used. Charts, concordances, maps, etc. included in the Bible may not be used.

d. For Round One, Bibles may not be opened, and may not be on the testing tables. In subsequent rounds, each team member may use the text of a **printed** Bible to complete the quiz.

#### 4. Quizzes:

a. Round One will feature a 50-question closed-Bible comprehensive quiz requiring team members to identify Chapter Numbers of selected topics and quotations.

b. Subsequent rounds Two and Three will have 50 questions each.

#### 5. Questions:

a. Questions will vary in degree of difficulty and in method. Answer in any order.

b. No question will call for interpretation.

#### 6. Answers:

a. In finding and recording answers, each team may work in open conference and assist each other.

b. All questions call for short, objective answers. Each answer in Round One will be in the form of a chapter number. In subsequent rounds, answers will be in the form of a numeral, a letter, a combination of letters, Scripture reference, or a circle.

c. Each team must write all of its answers on the one colored quiz sheet by the end of each round.

d. Answer keys will be placed in the congregation take-home packets.

#### 7. Quiz Instructions:

a. At the Quiz event, the Quizmaster will give instructions on physical procedures, but will not explain the testing methods. **Understanding of testing methods** is part of your pre-convention preparation.

### 8. Rounds:

1) Round One – 50 Questions NO Reference Materials.

2) Round Two – 50 Questions Open Bible

3) Round Three – 50 Questions Open Bible

c. No Team is ever eliminated from Bible Quiz; all teams take all quizzes.

#### 9. Procedure:

a. When each Team registers in the Quiz room by turning in their Team sheet, they will receive a large envelope with five pencils and five sealed envelopes inside.

b. At the beginning of each test you will be instructed which envelope to open (1, 2, 3, 4 or 5) and when to open it. Inside you will find five copies of the quiz (four white, one colored). Final answers go on the colored answer sheet.

#### 10. Facilitators:

a. All Spectators and Coaches will be seated in the area behind or around the testing area.

b. Others will leave the testing area to go to the scoring area.

#### 11. Protests:

a. Protests will be received only from Adult Coaches or Facilitators.

b. All protests must be lodged with the Event Coordinator by the end of the round in question. No protest regarding a given round will be heard after the end of that round.

c. The Event Coordinator's judgment will, in all cases, be final.

### 12. Scoring:

a. Facilitators will do hand scoring.

b. A maximum of 150 points may be scored during the entire Bible Quiz.

### Awards:

1. A conversion factor will be added to all cumulative scores of each year level. The conversion factor in each year level is determined by subtracting the highest actual cumulative score in that year level from the highest possible score of the year level.

2. Percentage

Gold 90-100% (125 – 150 points) Silver 80-89% (100 – 124 points) Bronze 50-79% (75 – 99 points) 3. Awards in this event are for Teams, not individuals.

#### **Rule Enforcement:**

To process the large number of Quiz teams in the limited amount of time, and to insure fairness to all teams, all Officials (including Facilitators) are expected to enforce all of the rules. NZLTC will not be responsible for Reference Manual neglect by Congregation Coordinators.



## 324 }-Bible Reading

**Purpose:** Provide opportunity for young people to develop skills through

the verbal reading of the Holy Scriptures.

Procedure: Choose a reading from Old or New Testament for each Participant.Choose reading from a standard translation, no paraphrases.

# Register students for Bible Reading and *only* Bible Reading for the given time period. Each Congregation must provide one Judge for every four students in Bible Reading.

**Rules:** 

1. A brief introduction is required. The entire presentation of the introduction and Scripture reading is not to be less than one minute or more than two minutes in length. Student's rating will be penalized for any time less than one minute or over two minutes. Therefore, aim for one minute and thirty seconds. After the two-minute time limit, the reader will be stopped.

2. The Participant should not attempt to explain or interpret the passages. Participants should place major emphasis on the actual Bible reading and not on prepared statements. The identification of the passage, the translation, and the setting of the passage together shall not exceed 20 seconds.

3. Participants will be penalized if the identification and introduction exceeds 20 seconds. Participants will also be penalized if they omit identification of the passage and translation. Memorization is neither required nor encouraged; your ability to read the passage is what is being judged.

4. Each Participant will be rated by at least one Judge.

5. Spectators may not leave or enter the room while participants are speaking. This is *not* a come-and-go event.

6. Any video or audio equipment must be set up prior to the session and must be stationary. No Participant may be taped without their advance approval and appropriate notification of the Judges.

**Awards:**Awards are given to reward preparation and hard work as well as to recognize excellence in presentation. Gold, Silver, Bronze or honorable mention will be given according to the judging criteria listed.

Judging C			
$\frac{\text{Possible}}{\rightarrow}$	Exemplary	Competent	Developing
Content	Introduction effectively identified the passage, Bible translation and setting of the passage. Introduction did not exceed 20 seconds	Introduction was missing 1 of the 3 required elements or exceeded 20 second intro.	Introduction missing 2 of 3 required elements and exceeded 20 second intro.
Message	Main content of scripture reading was related to this year's theme.	Reference was made to this year's theme.	This year's theme could not be determined from reading.
Poise	Reader presented her/him self with confidence & was enthusiastic.	Reader sometimes confident showed enthusiasm.	Reader not confident or was too relaxed, slouched.
Posture	Reader stood straight with both feet firmly on the ground.		Reader slouched or did not stand straight with both feet firmly on the ground.
Voice	Speaking was smooth, comfortable,natural – not read.	Speaking rate a little slow or sometimes fast.	Speaking rate was very slow or fast – uncomfortable.
Delivery	Pronunciation & articulation easy to understand. Used tone, volume & pauses to emphasize key points.	more or less understandable.	Pronunciation & articulation not very understandable. Vocal pauses frequent & distracting.
Gestures	Body movements and/or hand gestures enhanced msg.	Body movements and/or hand gestures did not enhance.	Body movements & hand gestures distracted from msg.
Personality	Good eye contact and watching audience.	Good eye contact some of the time.	Poor eye contact rarely or never looked at audience.
Attitude	Neatly attired & dressed.	Not neatly attired or dressed.	Attire/dress distracted.
Time Limit	Within time limits with intro	Within time limits with intro	Reading too short/long Not within 1-2 minutes with intro.
Overall Effectiveness	Very well done. I would like to hear another reading from this speaker.	Good reading, would listen to this speaker again.	Needs more practice time.





**Purpose:** Learning & Presenting Acappella Devotional Singing to Praise our God, encourage Believers and share the blessings of Christ with Unbelievers.

Procedure:• Select and prepare a Group with appropriate Acappella Devotional Singing.
 • Register no more than three Devotional Singing Teams per age group, regardless of size category.
 • Check in at the Devotional Singing desk as soon as possible on your arrival at the convention location.
 • Provide one Judge for each Devotional Group registered.
 Age Groups – 12Yrs Old & below
 13Yrs Old & Above

### **Rules:**

1. A Congregation may register no more than three (3) groups regardless of size category.

2. Each group will have eight (8) minutes to set up, sing, and clear the stage. Full credit will be awarded for completions within the time limit. A penalty may be assessed for performances over this limit.

- 3. Individual groups may not use additional sound equipment.
- 4. Lighting levels in the performance rooms may not be altered.
- 5. Music stands will not be provided.

6. Each group will be rated on overall appearance. This is not to say that dress must be formal or uniform.

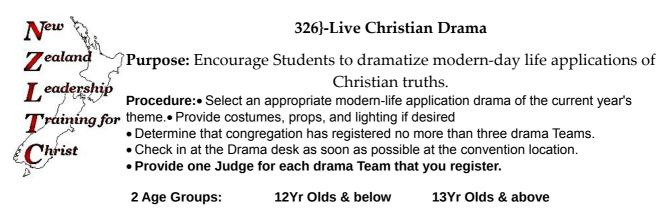
7. Each group will be rated on stage presence. This area includes the use of appropriate facial expression and body movement, as well as the Group's visible ease at performing on stage, and/or in front of an audience.

8. The group will also be rated on how well their voices blend, vocal diction, so that words may be understood, and on the use of contrast to express mood and feeling.

9. The group shall also be rated on how effectively the overall spiritual message is delivered. While not strictly limited to it, the current year's NZLTC theme shall be the center of each groups songs/presentation.
 10. Groups need to arrive at least 15 minutes before performance, but do *not* need to stay until the end of the event. Group leaders must present the Team sheet to the Room Monitor before the performance.
 11. Spectators may enter rooms between performances only. No one will be allowed to enter a room after a group has started its performance.

Awards: Gold, Silver, Bronze or honorable mention will be given according to the judging criteria listed.

Possible $\rightarrow$	Exemplary	Competent	Developing
	Very Good start-up & harmony.	Good start-up & harmony.	Need Work on start-up & harmony.
Acappella Singing Abilities	Very Good vocals and rhythm.	Good vocals and rhythm, not always in sync. Good pitch most of	Unclear vocals and/or inaccurate rhythm.
	Very Good pitch	time.	Distracting pitch problem
Message	Main content of songs were related to this year's theme. Related spiritual message	Reference in songs were related to this year's theme.	Songs were Not related to this year's theme.
Appearance	Group presented as happy & energetic. Dressed Appropriately.	Group not consistently happy & energetic. Dressed inconsistent.	Group presented as stiff & detached. Group dress distracted.
Presence	Good eye contact with leader & audience.	Inconsistent eye contact with leader & audience.	Poor eye contact with leader & audience.
Voice	Words sung clearly & easily understood.	Words mostly sung clear & could understood.	Words Not clear & not understood.
Dynamic Contrast	Clear contrast of softs & louds, highs & lows. Appropriate within songs.	Similar tones of softs & louds, highs & lows. Some change within songs.	No contrast of softs & louds, highs & lows. All songs similar.
Stance	All members could be seen & heard as a group.	Some members could be seen & heard.	Members disorganized.
Personality	Group sounds united as one acappella body.	Group sounds from some members, not all.	Sounds from a few members of total group.
Blend	Very Good 4-part harmony with all parts mixing very well.	Some 4-part harmony with sometimes mixing well.	Not very much 4-part harmony with little mixing.
Time Limit	Entry, performance & exit within 8 minute limit.	Entry, performance & exit over 8 minute limit (10-60 sec).	Entry, performance & exit more than 9 minutes.
Overall Effectiveness	Very well done, interesting & uplifting. I would enjoy listening to this group again.	Some what interesting & uplifting. I might listen to this group again.	Needs more work & training on 4-part Acappella singing.



#### **Rules:**

#### **1**. Congregations may register no more than three drama Teams.

2. The drama is a modern-day application of any Christian truth, with respect to the current NZLTC year's theme. This is not a Bible story re-enactment.

3. Maximum length of the drama is eight minutes. Each team shall have eight minutes to set up, perform and exit the stage area. Full credit will be awarded for completions within the time limit. A penalty may be assessed for performances above this limit. A participant may be in only one drama during a time period.

4. Stages will tentatively be 16' wide and 12' deep; this may change due to conditions beyond our control. Be prepared to adapt.

5. All music players and special lighting must be powered by battery; no plug-ins will be allowed. There is to be no fireworks of any kind (smoke bombs, etc.).

Awards:Gold, Silver,Bronze or honorable mention will be given according to the judging criteria listed.

$Possible \to$	Exemplary	Competent	Developing
	Original & well written, script, interesting.	Not all of script was interesting or held attention.	Not interesting & did not hold attention.
Script Content	Believable dialog.	Believable dialog.	Dialog not believable.
	Clear characters.	Clear characters.	Characters not developed.
Message	Main content of live drama was related to this year's theme.	Reference was made to this year's theme.	This year's theme could not be determined from drama.
Poise	Drama members presented themselves with confidence & enthusiasm.	Drama members were sometimes confident & showed enthusiasm.	Drama members not confident or were too relaxed.
Acting	Connected well with audience. All lines memorized & delivered.	Inconsistent connection with audience. Most lines memorized & few missteps.	Did not connect well with audience. Read lines, lot of missteps.
Voice	Emotion was delivered using voice and gestures.	Little emotion delivered with voice and gestures.	Virtually no Emotion delivered with voice and gestures.
Delivery	Pronunciation & articulation easy to understand. Used tone, volume & pauses to emphasize key points.	Pronunciation & articulation easy to understand. Used tone, volume & pauses to emphasize key points.	Pronunciation & articulation easy to understand. Used tone, volume & pauses to emphasize key points.
Props	Props appropriate & really enhanced story.	Props were alright for story.	Props distracted from story.
Visuals	Sets, backgrounds & sound effects enhanced story.	Sets, backgrounds & sound effects went along with story.	Sets, backgrounds & sound effects distracted from story.
Costumes	Costumes enhanced characters & story.	Costumes were ok for characters & story.	Costumes distracted from characters & story.
Time Limit	Within 8 minute time limit.	Within 8 minute time limit.	Drama too short/long Not within 5-8 minutes.
Overall Effectiveness	Very well done. I would like to see/hear another drama from this group.	Some what interesting & uplifting,I might listen/watch this group again.	Drama not very interesting, needs more practice time.

## 327}-Puppets



Purpose: Encourage the presentation of Biblical stories through Puppets.

Procedure:• Select appropriate puppet script to be presented live, related to the current year's NZLTC theme.• Be certain that their puppet Teams are registered for puppets and only puppets for the given time period.• Check in at the Puppet desk as soon as possible at the convention location.• Determine that students are performing in no more than two puppet teams, though *not* in the same session.• Determine that each Congregation has registered no more than four Puppet Teams per group.
 2 Age Groups: 12Yrs Old & below 13Yrs Old & above

Rules:

1. A Congregation may register no more than four (4) Puppet Teams regardless of size.

Each Team will have 10 minutes to set up, perform and exit the stage area. Full credit will be awarded for completions within the time limit. A penalty may be assessed for performances above this limit.
 Each Team will enter with props and puppets from room door *after* they are announced. The time shall begin at that time. Time will stop when all puppeteers have cleared the *stage*.

4. Adults may help in set-up and take down of props.

5. Each play shall be presented live. Recording of the special effects is allowed, but no recording of dialogue.6. The Puppet Teams may use no electrical plugs; all players and lights need to be run by battery. There is to

be no fireworks of any kind (smoke bombs, etc.).

7. Performance stage dimensions shall be four feet in height, twelve feet in width, and three feet deep. A stage will be provided. If another stage is to be used, the take down and set-up will be included in the tenminute time limit. Diagrams of the stage will be available online at the NZLTC website: www.nzltc.org. 8. All forms of puppetry are acceptable, i.e. marionettes, karaoke, etc.

9. Each puppet skit needs to present or incorporate this year's NZLTC theme.

Awards:Ratings and awards of gold, silver, bronze or honorable mention will be given according to the judging criteria listed.

Possible $\rightarrow$	Exemplary	Competent	Developing
Script	Original & well written, interesting script.	Somewhat interesting,kind of held audience attention.	Not interesting, did not hold audience attention.
Content	Believable dialog.	Kind of believable at times.	Dialog not believable.
	Clear characters.	Partial character story.	Characters not developed.
Message	Main content of script related to this year's theme.	Passing Reference was made to this year's theme.	This year's theme could not be determined from script.
Acting	Emotion delivered using voices & gestures. Words in sync with puppet's mouth motions.	Inconsistent emotion with voice & gestures. Words sometimes in sync with mouth motions.	Little or No delivery using emotion in voice/gestures. Hardly ever in sync with mouth motions.
Projection Vocals	Pronounced & projected spoken words effectively. Pacing seemed natural	Unevenly pronounced & projected words sometimes. Pacing kind of natural.	Hard to understand words. Pauses/pacing distracted from overall story.
Visuals	Props were appropriate & enhanced story/script.	Props did not enhance story/script.	Props distracted or were not used.
Sound	Sound effects/background sounds enhanced story/script. Visuals/Sounds were used very effectively.	Sound effects/background did not enhance story/script. Visual/Sounds did not enhance story/script.	Sound effects distracted from overall story/script. Visuals/Sounds distracted from overall story/script.
Gestures	Body movements and/or hand gestures enhanced skit.	Body movements and/or hand gestures did not enhance.	Body movements & hand gestures distracted from skit.
Puppetry	Life-like movements, up & interacted with each other.	Sometimes life-like actions & movements with each other.	Not life-like,little interaction & often sank on stage.
Teamwork	Cooperative from set up to take down.	Not neatly attired or dressed.	Attire/dress distracted.
Time Limit	Within time limits 4 minutes minimum & 10 max.	Within time limits 4 minutes minimum & 10 max.	Skit too short/long Not 4 minutes minimum & 10 max.
Overall Effectiveness	Very well done. Interesting & entertaining, would like to hear/see another presentation from this group.	Somewhat interesting & entertaining. Might like another presentation from this group.	Needs more practice time. Not interesting or entertaining.



raining for

<sup>N</sup>hrist

### 328}-Christian Scrapbook

**Purpose:** Provide pictorial and creative documentation of activities and leadership development within your Congregation.

## Categories:

• Category A: Describe and record activities from November through October. Describe NZLTC work, other Congregation and Youth activities should be included.

• Category B: Describe and record your church's history for the year Nov. thru Oct.

**Procedure:** • Properly register each scrapbook in correct year level. • Submit scrapbooks to judges by 10 a.m., on Saturday. • Pick up scrapbook by 6 p.m. on Saturday.

- Determine that each student is registered on only one scrapbook team.
- Determine that each Congregation has registered no more than three scrapbooks per age group, with a
- maximum of 10 participants per scrapbook, each participant must complete at least 2 Scrapbook pages.

#### • Provide one Judge for every Scrapbook entry. Age Groups: 12YrsOld & below 13YrsOld & above

#### **Rules:**

1. Participating groups may include students from any year level or more than one year level; however, the scrapbook will be judged in the level of the oldest year participant.

2. The scrapbooks shall contain a cover sheet stating the name of the congregation, name, age and year of the students, and name of Adult Advisor(s). This information shall be located on the first page of the scrapbook.

3. Scrapbooks shall be no smaller than A4 pages and no larger than A3 pages in size.

Awards: Gold, Silver, Bronze or honorable mention will be given according to the judging criteria listed. Judging Criteria:

$\text{Possible} \rightarrow$	Exemplary	Competent	Developing
	Describes/Records group's activities during NZLTC year November thru October.	Describes/Records group's activities during NZLTC year November thru October.	Noticeable gaps during NZLTC year November thru October time span.
Content	Names/Ages recorded.	Names/Ages recorded.	Names/Ages not recorded.
	Meets standard size, A4 to A3 pages.	Meets standard size, A4 to A3 pages.	Does Not fit standard size.
Message	Wholeness about scrapbook Theme consistent throughout. Cover Identifies content.	Kind of complete. Theme partially throughout. Cover unclear about content.	Inconsistent scrapbook. Cover totally unclear of content, no clear message.
Language, Spelling, Grammar	All details of language, spelling, grammar, punctuation are used properly & correctly.	Some accuracy in use of language, spelling, grammar, punctuation ,some mistakes.	<u>Number of errors in the</u> language, spelling, grammar, punctuation.
Details	Information complete & enhanced by accurate and appropriate details, pictures & captions.	Main points covered, but does lack some details.	Main points are not made & greatly lacking in details.
Visuals	Pictures,captions,drawings all relevant & explanatory.	Elements & captions are adequate to understand.	Very little elements or any captions – incomplete.
Ideas	Shapes,textures,colors & information add to overall book.	Evidence of some design principles in overall book.	Design lacking, kind of thrown together.
Content	Pages/Events clearly understood by all viewers.	Pages/Events somewhat understood by some viewers.	Pages/Events confusing to viewers & unrelated.
Events	Clearly shows growth in all areas of NZLTC & church.	Clearly shows growth in all areas of NZLTC & church.	Clearly shows growth in all areas of NZLTC & church.
Craftsmanship	Scrapbook neatly made & executed.	Shows inconsistent type workmanship overall.	Contains careless design & workmanship.
Overall Effectiveness	Very well done. Scrapbook very creative & interesting. All elements clearly met.	Good scrapbook elements some creative & interesting. Some elements kind of met.	OK, scrapbook lacks creativity & interest. Most elements are not met.

1. See <NZLTC DEADLINE CALENDAR> for Important Cutoff Dates

## 329}-Translating/Interpreting



**Purpose:** Develop the ability of Language Translating/Interpreting skills for Outreach to glorify God and His church.

#### Procedure:

Insure that students are registered for Translate/Interpreting only for given time period.
 No one will be allowed to participate in an event if they have a conflict with another event.
 Provide a judge or an event helper for every 4 students registered in

Translate/Interpreting. Email their name, phone number, and desire day/time to the event coordinator no later than 3 weeks prior to the convention. • Spectators may not enter or leave the room while a participant is Translate/Interpreting.• Applause is appropriate as a

display of appreciation. • Translating/Interpreting Participants may be nominated to interpret the Sunday morning service. Please inform the interpreting participants of this.

#### **Participant Rules:**

hrist

 A participant may not watch other participants in the same event until he/she has completed his/her event.
 The Event Coordinator will provide the recordings for the convention. No other recordings may be used. No recording will be distributed in preparation for the event.

3. Participants must Translate/Interpret to the recording provided by the event coordinator at the convention.

4. No Translating/Interpreting or coaching instructions can be given to the participant while performing.

5. All participants must meet at theirTranslate/Interpret room 10 minutes prior to their schedule time.

#### **Event Rules**

1. The participant will Translate/Interpret name and Translate/Interpret the selection being

Translated/Interpreted. On selections chosen by the judge, the participant will Translate/Interpret the name and the selections chosen by the judges.

2. The participant will Translate/Interpret the selections to a recording provided by the event coordinator at the convention.

3. Ensure the version of the song follows the publication in this year's Translate/Interpreting Rules.

4. Once the judge has announced the selection, no changes will be made in the selection.

5. Participant may choose to bring and use a copy of the words for the song and/or scripture. Event Coordinator will not provide words.

6. Ensure that the participant is ready to interpret the selections as described below.

#### Translate/Interpreting 1

1 Group of Scriptures from the following Selections:

SPECIAL NOTE --> All Bible passages are on < NZLTC DEADLINE CALENDAR >

#### Translate/Interpreting 2

Each participant will learn **ALL** of the following Songs and Scriptures. The judge will pick 1 song **AND** 1 scripture for the participant to Translate/Interpret.

\*\*\*Words from "Songs of Faith and Praise" Howard Publishing Co. All verses are to be Translate/Interpreted. • 469 Faith Is the Victory

- 452 Standing on the Promises
- 72 Blessed Be the Lord God Almighty
- Romans 1:16-17 (NIV 1984)
- Hebrews 11:1-3 (NIV 1984)

#### Translate/Interpreting 3

**Option A** - Each participant will learn all of the Songs and Scriptures in **Translate/Interpreting 1 and 2** prior to the song and scripture selected, a recorded 30 second introduction will be played prior to the beginning of the song. The participant will Translate/Interpret the introduction and then **1 song and 1 scripture as selected by the judges**. The introduction will not be scored, but this will allow you to experience interpreting unpracticed material without being penalized.

! SAMPLE INTRODUCTION: Good Morning and welcome to NZLTC Translate/Interpreting for Languages. We are happy you are here and hope you are blessed by this event. I will now Translate/Interpret a song and a scripture from the bible as directed by my judges.

**\*\*THIS IS ONLY AN EXAMPLE!** The actual introduction will be different at the LTC convention.

**Option B-** Participant will interpret two minutes of Communion Thought SIMILAR to the ones included below **and one Level 2 song selected by the judge.** 

#### SAMPLE COMMUNION THOUGHT

"This is the time in our worship when we look back to the cross and what Jesus did for each of us there. We think of the way HE suffered for our sins, the pain and agony that was caused by our thoughts and actions. We think of this bread, HIS body offered for us. As we eat this bread, let us remember that HE died so that we might live. HE suffered for our sins, so that we might not die a spiritual death. And as we drink from this cup, the cup containing the fruit of the vine, which represents his blood shed for us, let us remember that HIS blood covers our sins and makes us clean and pure in God's sight. Jesus died so that we would not have to

be separated from God for eternity. But more importantly, Jesus rose so that we could live with HIM forever. As we participate in this Lord's Supper, let us think of all that means to us. By partaking of this feast, we remember Jesus' death and its Translate/Interpretificance for us until HE comes again to take us home to Heaven"

**\*\*THIS IS ONLY AN EXAMPLE!** The actual communion thought will be different at the LTC convention.

#### **Translate/Interpreting 4**

Interpret a four-minute devotional thought on Current Years Theme.

Jud	ging Categories L	isted In Orde	er of Importanc	е
S-1	S-2	S-3	S-4	
Preparation	Preparation	Vocab	oulary	Vocabulary
Movement	Movement	Mover	nent	Understandability
Translate/Interpret	ing Under	standability	Preparation	Translate/Interpret Clarity
Understandability	Expression	Unde	rstandability	Movement
Confidence	Confidence	Proce	SS	Process
Expression	Translate/Inte	erpreting	Confidence	Expression
		Expre	ession	Confidence

## 330}-Worship/Devotional Song Leading



**Purpose:** Encourage development of Song Leading skills.

Procedure: • Register each participant, or group of participants.

### Rules:

• 1. Participants will choose one song from the songs listed below.

- 2. Two stanzas (If a song has only one stanza, sing the song twice) and only two stanzas
- of the chosen song are to be led.
  - 3. Songs will be projected onscreen for the audience at the event.
- 4. This is not a come-and-go event. Plan to stay for the session you are attending.
- 5. There will be separate divisions for Young Men and Young Ladies.

The songs listed are from the "Songs of Faith and Praise," Howard Publishing Company.

18 Faithful Love
23 Our God, He Is Alive
41 Mighty is Our God
70 Ah, Lord God
72 Blessed Be the Lord God Almighty
97 I Sing Praises
226 Come, Thou Fount of Every Blessing
238 You Are the Song that I Sing
342 We Saw Thee Not
410 He Leadeth Me

406 Just a Closer Walk with Thee
415 Each Step I Take
452 Standing On the Promises
463 I Know Who Holds Tomorrow
469 Faith Is the Victory
524 I know Whom I have Believed
528 I Know That MY Redeemer Lives
679 Tis So Sweet to Trust
680 Yes, Lord, Yes
915 Trust and Obey

$\text{Possible} \rightarrow$	Exemplary	Competent	Developing
	Correct pitch of song.	Inconsistent pitch of song.	Usually not on pitch of song.
	Correct tempo/rhythm.	Inconsistent tempo/rhythm.	Usually off tempo/rhythm.
Singing	Correct breath control.	Inconsistent breath control.	Not aware of breath control.
	Correct beat both verses.	Inconsistent beat both	Usually not on beat both
Dynamics	Dynamic marks in song were followed and used hand gestures to audience.	Dynamic marks in song were sometimes followed & used hand gestures sometimes.	Dynamic marks in song not followed and no hand gestures to audience.
Poise	Song Leader presented her/him self with confidence & was enthusiastic.	Song Leader sometimes confident showed enthusiasm.	Song Leader not confident or was too relaxed.
Posture	Song Leader stood straight with both feet firmly on the ground using appropriate hand movements.	Song Leader sometimes stood straight with both feet firmly on the ground & sometimes used hands.	Song Leader slouched or did not stand straight with both feet firmly on the ground & did not use hands.
Voice	Song was smooth, comfortable,natural, just right.	Song flowed with some missteps & distractions.	Speaking rate was very slow or fast – uncomfortable.
Delivery	Pronunciation & articulation easy to understand. Used tone, volume & pauses to emphasize key points.	Pronunciation & Articulation more or less understandable. Vocal pauses a little distracting.	Pronunciation & articulation not very understandable. Vocal pauses frequent & distracting.
Gestures	Body movements and/or hand gestures enhanced song.	Body movements and/or hand gestures did not enhance.	Body movements & hand gestures distracted from song.
Personality	Confident,good eye contact & looking up often.	Some eye contact some of the time.	Poor eye contact rarely or never looked at audience.
Attitude	Neatly attired & dressed.	Not neatly attired or dressed.	Attire/dress distracted.
Transition	Moved well between verses & let audience know.	A little uncertain between verses, misstep with audience.	Not very confident, needs more training time.
Overall Effectiveness	Song Leader was effective & I would choose to be lead in more singing by this Leader.	Good reading, would listen to this speaker again.	Needs more practice time.



### 331}-Christian Speech

**Purpose:** Develop verbal communication talents and public speaking skills

as they relate to Biblical principles. **Procedure:•** Be certain that their Speakers are registered for speech and *only* speech for

Leadership Training for Christ

the given time period.

• Have each Speaker at the proper room before the event begins.

#### **Rules:**

1. Each speech shall be related to the current year's NZLTC theme.

2. Speeches shall be three to six minutes in length. Full credit will be awarded for completions within the time limit. A penalty may be assessed for speeches above or below the time limits.

3. Parent or coach's involvement in the conceptualization and writing of the speech will differ as participants grow and develop. It is permissible for parents or coaches to assist younger participants. However, it is expected that participants will be heavily involved. Work should primarily be that of the participants. All work should be researched and written by the participant. Church coordinators and parents will be expected to set the example for participants by enforcing this principle.

4. This event is not a dramatic interpretation. Props will *not be allowed*. Any article, either carried or worn, that is referenced in the speech will be considered a prop. The Bible is not a prop.

5. Note cards will be allowed. Consideration will be given to participants who demonstrate thorough preparation by memorizing their material.

6. Another speaker may not repeat a speech.

7. Spectators may not enter or leave the room while participants are speaking. Any video or audio equipment must be set up prior to the event, and must be stationary.

8. Judges may not know the participant they are evaluating.

Awards: Gold, Silver, Bronze or honorable mention will be given according to the judging criteria listed.

Dessible		Compotent	Developing
Possible $\rightarrow$	Exemplary	Competent	Developing
Content &	Introduction set interest for listening to rest of speech. Transitions effective.	Introduction set interest for listening to rest of speech. Transitions not consistent.	Introduction did not set interest rest of speech. Transitions not effective.
Grammar	Main points clear. Support materials for main points (Bible verses, facts, etc.)	Main points vague. Support materials used little (Bible verses, facts, etc.)	Main points unclear. Support materials not used (Bible verses, facts, etc.)
	Good grammar throughout.	Grammar mistakes.	Grammar problems.
Message	Main content of speech was related to this year's theme.	Reference was made to this year's theme.	This year's theme could not be determined from reading.
Poise & Posture	Reader presented her/him self with confidence & was enthusiastic.	Reader sometimes confident showed enthusiasm.	Reader not confident or was too relaxed.
Posture Language Color	Reader stood straight with both feet firmly on the ground. Used descriptive words to create images & attitudes.	Reader sometimes stood straight feet on the ground. Descriptive words used at times in speech.	Reader slouched or did not stand straight, moved feet a lot. Descriptive words caused confusion during speech.
Voice	Speaking was smooth, comfortable,natural – not read.	Speaking rate a little slow or sometimes fast.	
Delivery & Grammar	Pronunciation & articulation easy to understand. Used tone, volume & pauses to emphasize key points.	Pronunciation & Articulation more or less understandable. Vocal pauses a little distracting.	Pronunciation & articulation not very understandable. Vocal pauses frequent & distracting.
Gestures	Body movements and/or gestures enhanced speech.	Body movements and/or gestures did not enhance.	Body movements & gestures distracted from msg.
Personality	Good eye contact and watching audience.	Good eye contact some of the time.	Poor eye contact, rarely or never looked at audience.
Attitude	Neatly attired & dressed.	Not neatly attired or dressed.	Attire/dress distracted.
Time Limit	Within time limits of 3-6 minutes.	Within time limits of 3-6 minutes.	Speech too short/long Not within 3-6 minutes.
Overall Effectiveness	Very well done. I would like to hear another speech from this speaker.	Good speech, would listen to this speaker again.	Needs more practice time.

## 332}-Christian Art



Judging Criteria by Event:

Purpose: Communicate Christian Faith and Beliefs through art.

Procedure:• Monitor Participants to confirm that each submits No More than one Christian Art entry per category (e.g., one sculpture, one photograph, one painting, one drawing, one mixed media/collage *OR* one computer-generated piece. (possible total of 6 different entries – one from each category)• Register each entry by artistic medium and the participant's year level.
Each Congregation must provide one Judge for every four entries registered in Art.

• Deliver entries to the Christian Art desk by 10 a.m. on Saturday.• Pick up entries by 6 p.m. on Saturday.

**General Rules:** 

#### **1**. A student may submit only one art piece per Category.

2. The entrant shall tape an index card on the back or underside of the artwork. Information on the card must include a]-Artist's name&Age, b]-NZLTC Congregation & #, c]-Title of work, d]-Category of Art (Painting, Photography, Computer Graphics, Drawing, Pen&Ink, String Art, Pastels, Sculpture, Mixed Media) Not adhering to these guidelines will affect your rating.

3. Entries must interpret Bible passages taken from the current years Bible Study book. You may use the entire passage or you may choose to illustrate part of the passage SPECIAL NOTE --> All Bible passages are on < NZLTC DEADLINE CALENDAR >

4. Each entry must include a caption (2-5 sentences explaining your thoughts and connecting them directly to the art) quotation, or scripture reference to indicate which passage is being interpreted and how. This passage must be typed or handwritten/printed (**NEATLY**) and matted with art on front, or placed and taped (**NEATLY**) on the back or beneath.

5. Entries must make a clear point and should *visually* represent the current year's theme.

6. The Participant submitting the art shall be the sole artist of that entry. Assist freely (or in the case of lower years, do framing for) in framing of art.

Possible $\rightarrow$	Exemplary	Competent	Developing
PAINTING Standards Requirement	Entry not greater than13x16 inches including frame. Index card attached beneath entry includes:artist's name,year level,age and home congregation	Entry not greater than13x16 inches including frame. Index card attached beneath entry includes:artist's name,year level,age and home congregation	Entry is greater than13x16 inches including frame. Index card not attached beneath entry or incomplete.
Message	Artist presents good, clear illustration of his/her vision for the year's theme.	Artist presents illustration of his/her vision for the year's theme.	Artist illustration of his/her vision of year's theme is unclear.
Craftsmanship	Entry shows exceptional skill with painting media. Entry is very neat, thought out and orderly.	Entry shows good skill with painting media. Entry has inconsistent workmanship.	Entry shows some skill with painting media. Entry is mis-matched and careless.
Presentation	Painting is framed & self supporting & enhances overall impact of this entry.	Painting is framed & self supporting & does not effect overall impact of this entry.	Painting is not framed or not self supporting & distracts from overall impact of this entry.
Variety	Artist consistently used many different lines, shapes, forms, colours, light & dark contrasts, along with textures.	Artist used some of the art elements:lines,shapes, forms,colours,light & dark contrasts, textures .	Artist used very little of art elements for expressing their ideas.
Balance	Elements arranged so parts blend & enhance.	Some elements overpower, some appeared unfinished.	Elements did not blend, but distracted.
Emphasis	Entry has points of interest that draws viewer's eyes to view.	Points of interest took time to see within painting.	Entry too jumbled, no point that draws viewer's eyes.
Movement	Entry creates illusion of action or change in viewers eye.	Movement a little confused or disjointed.	No illusion of action or change in viewers eye.
Proportion	Entry creates sense of size or scale with small/large objects.	Sense of size or scale within painting confusing.	No sense of size or scale with small/large objects.
Creativity	Entry shows great amount of original thought. Ideas very creative and inventive.	Entry shows some original thought and ideas.	Entry shows no effort at original thought or ideas.
Overall Effectiveness	Entry was very interesting to look at. Provoked more thoughtful	Entry was nice to look at. Gave some idea about this years theme.	Entry was confusing to look at. Not well executed for this years theme.

	Exemplary	Competent	Developing
PHOTOGRAPHY Standards Requirement	Index card attached beneath entry includes:artist's	Entry not greater than18x24 inches including frame. Index card attached beneath entry includes:artist's name,year level,age and home congregation	Entry is greater than18x24 inches including frame. Index card not attached beneath entry or incomplete.
Message	Artist presents good, clear illustration of his/her vision for the year's theme.	Artist presents illustration of his/her vision for the year's theme.	Artist illustration of his/her vision of year's theme is unclear.
Craftsmanship	Entry shows exceptional skill with photography. Entry is very neat, thought out and orderly.	Entry shows good skill with photography. Entry has inconsistent workmanship.	Entry shows some skill with photography. Entry is mis-matched and careless.
Presentation		Photograph is framed & self supporting & does not effect overall impact of this entry.	Photograph is not framed or not self supporting & distracts from overall impact of this entry.
Variety	forms, colours, light & dark	Artist used some of the art elements:lines,shapes, forms,colours,light & dark contrasts, textures .	Artist used very little of art elements for expressing their ideas.
Balance	Elements arranged so parts blend & enhance.	Some elements overpower, some appeared unfinished.	Elements did not blend, but distracted.
Emphasis	Entry has points of interest	Points of interest took time to see within painting. Movement a little confused	Entry too jumbled, no point that draws viewer's eyes. No illusion of action or
Movement	action or change in viewers eye.	or disjointed.	change in viewers eye.
Proportion		Sense of size or scale within painting confusing.	No sense of size or scale with small/large objects.
Creativity	creative and inventive.	Entry shows some original thought and ideas.	Entry shows no effort at original thought or ideas.
Overall Effectiveness	Entry was very interesting to look at. Provoked more thoughtful insight into this years theme.	Entry was nice to look at. Gave some idea about this years theme.	Entry was confusing to look at. Not well executed for this years theme.
Possible $\rightarrow$	Exemplary	Competent	Developing
	Index card attached beneath entry includes:artist's name,year level,age and home congregation. Must be original work, not	Lentry not greater than18x24 inches including frame. Index card attached beneath entry includes:artist's name,year level,age and home congregation. Must be original work, not	Entry is greater than18x24 inches including frame. Index card not attached beneath entry or incomplete. Must be original work, not merely scanned.
	merely scanned	merely scanned	
Message	Artist presents good, clear illustration of his/her vision for the	Artist presents illustration of	Artist illustration of his/her vision of year's theme is unclear.
Message Craftsmanship	Artist presents good, clear illustration of his/her vision for the year's theme. Entry shows exceptional skill with computer graphics. Entry is very neat, thought out and orderly.	Artist presents illustration of his/her vision for the year's theme. Entry shows good skill with computer graphics. Entry has inconsistent workmanship.	Artist illustration of his/her vision of year's theme is unclear. Entry shows some skill with computer graphics. Entry is mis-matched and careless.
Craftsmanship	Artist presents good, clear illustration of his/her vision for the year's theme. Entry shows exceptional skill with computer graphics. Entry is very neat, thought out and orderly. computer graphics is framed & self supporting & enhances overall impact of this entry.	Artist presents illustration of his/her vision for the year's theme. Entry shows good skill with computer graphics. Entry has inconsistent workmanship. computer graphics is framed & self supporting & does not effect overall impact of this entry.	Artist illustration of his/her vision of year's theme is unclear. Entry shows some skill with computer graphics. Entry is mis-matched and
Craftsmanship	Artist presents good, clear illustration of his/her vision for the year's theme. Entry shows exceptional skill with computer graphics. Entry is very neat, thought out and orderly. computer graphics is framed & self supporting & enhances	Artist presents illustration of his/her vision for the year's theme. Entry shows good skill with computer graphics. Entry has inconsistent workmanship. computer graphics is framed & self supporting & does not	Artist illustration of his/her vision of year's theme is unclear. Entry shows some skill with computer graphics. Entry is mis-matched and careless. computer graphics is not framed or not self supporting & distracts from overall impact of
Craftsmanship Presentation	Artist presents good, clear illustration of his/her vision for the year's theme. Entry shows exceptional skill with computer graphics. Entry is very neat, thought out and orderly. computer graphics is framed & self supporting & enhances overall impact of this entry. Artist consistently used many different lines, shapes, forms, colours, light & dark contrasts, along with textures . Elements arranged so parts blend & enhance.	Artist presents illustration of his/her vision for the year's theme. Entry shows good skill with computer graphics. Entry has inconsistent workmanship. computer graphics is framed & self supporting & does not effect overall impact of this entry. Artist used some of the art elements:lines,shapes, forms,colours,light & dark contrasts, textures . Some elements overpower, some appeared unfinished.	Artist illustration of his/her vision of year's theme is unclear. Entry shows some skill with computer graphics. Entry is mis-matched and careless. computer graphics is not framed or not self supporting & distracts from overall impact of this entry. Artist used very little of art elements for expressing their ideas. Elements did not blend, but distracted.
Craftsmanship Presentation Variety Balance Emphasis	Artist presents good, clear illustration of his/her vision for the year's theme. Entry shows exceptional skill with computer graphics. Entry is very neat, thought out and orderly. computer graphics is framed & self supporting & enhances overall impact of this entry. Artist consistently used many different lines, shapes, forms, colours, light & dark contrasts, along with textures . Elements arranged so parts blend & enhance. Entry has points of interest	Artist presents illustration of his/her vision for the year's theme. Entry shows good skill with computer graphics. Entry has inconsistent workmanship. computer graphics is framed & self supporting & does not effect overall impact of this entry. Artist used some of the art elements:lines,shapes, forms,colours,light & dark contrasts, textures . Some elements overpower,	Artist illustration of his/her vision of year's theme is unclear. Entry shows some skill with computer graphics. Entry is mis-matched and careless. computer graphics is not framed or not self supporting & distracts from overall impact of this entry. Artist used very little of art elements for expressing their ideas. Elements did not blend, but
Craftsmanship Presentation Variety Balance Emphasis	Artist presents good, clear illustration of his/her vision for the year's theme. Entry shows exceptional skill with computer graphics. Entry is very neat, thought out and orderly. computer graphics is framed & self supporting & enhances overall impact of this entry. Artist consistently used many different lines, shapes, forms, colours, light & dark contrasts, along with textures . Elements arranged so parts blend & enhance. Entry has points of interest that draws viewer's eyes. Entry creates illusion of	Artist presents illustration of his/her vision for the year's theme. Entry shows good skill with computer graphics. Entry has inconsistent workmanship. computer graphics is framed & self supporting & does not effect overall impact of this entry. Artist used some of the art elements:lines,shapes, forms,colours,light & dark contrasts, textures . Some elements overpower, some appeared unfinished. Points of interest took time to see within computer graphics. Movement a little confused	Artist illustration of his/her vision of year's theme is unclear. Entry shows some skill with computer graphics. Entry is mis-matched and careless. Computer graphics is not framed or not self supporting & distracts from overall impact of this entry. Artist used very little of art elements for expressing their ideas. Elements did not blend, but distracted. Entry too jumbled, no point that draws viewer's eyes. No illusion of action or
Craftsmanship Presentation Variety Balance Emphasis	Artist presents good, clear illustration of his/her vision for the year's theme. Entry shows exceptional skill with computer graphics. Entry is very neat, thought out and orderly. computer graphics is framed & self supporting & enhances overall impact of this entry. Artist consistently used many different lines, shapes, forms, colours, light & dark contrasts, along with textures . Elements arranged so parts blend & enhance. Entry has points of interest that draws viewer's eyes. Entry creates illusion of action or change in viewers eye. Entry creates sense of size or scale with small/large objects.	Artist presents illustration of his/her vision for the year's theme. Entry shows good skill with computer graphics. Entry has inconsistent workmanship. computer graphics is framed & self supporting & does not effect overall impact of this entry. Artist used some of the art elements:lines,shapes, forms,colours,light & dark contrasts, textures . Some elements overpower, some appeared unfinished. Points of interest took time to see within computer graphics.	Artist illustration of his/her vision of year's theme is unclear. Entry shows some skill with computer graphics. Entry is mis-matched and careless. Computer graphics is not framed or not self supporting & distracts from overall impact of this entry. Artist used very little of art elements for expressing their ideas. Elements did not blend, but distracted. Entry too jumbled, no point that draws viewer's eyes.
Craftsmanship Presentation Variety Balance Emphasis Movement	Artist presents good, clear illustration of his/her vision for the year's theme. Entry shows exceptional skill with computer graphics. Entry is very neat, thought out and orderly. computer graphics is framed & self supporting & enhances overall impact of this entry. Artist consistently used many different lines, shapes, forms, colours, light & dark contrasts, along with textures . Elements arranged so parts blend & enhance. Entry has points of interest that draws viewer's eyes. Entry creates illusion of action or change in viewers eye. Entry creates sense of size or scale with small/large objects. Entry shows great amount of original thought. Ideas very	Artist presents illustration of his/her vision for the year's theme. Entry shows good skill with computer graphics. Entry has inconsistent workmanship. computer graphics is framed & self supporting & does not effect overall impact of this entry. Artist used some of the art elements:lines,shapes, forms,colours,light & dark contrasts, textures . Some elements overpower, some appeared unfinished. Points of interest took time to see within computer graphics. Movement a little confused or disjointed. Sense of size or scale in	Artist illustration of his/her vision of year's theme is unclear. Entry shows some skill with computer graphics. Entry is mis-matched and careless. Computer graphics is not framed or not self supporting & distracts from overall impact of this entry. Artist used very little of art elements for expressing their ideas. Elements did not blend, but distracted. Entry too jumbled, no point that draws viewer's eyes. No illusion of action or change in viewers eye. No sense of size or scale
Craftsmanship Presentation Variety Balance Emphasis Movement Proportion	Artist presents good, clear illustration of his/her vision for the year's theme. Entry shows exceptional skill with computer graphics. Entry is very neat, thought out and orderly. computer graphics is framed & self supporting & enhances overall impact of this entry. Artist consistently used many different lines, shapes, forms, colours, light & dark contrasts, along with textures . Elements arranged so parts blend & enhance. Entry has points of interest that draws viewer's eyes. Entry creates illusion of action or change in viewers eye. Entry shows great amount of original thought	Artist presents illustration of his/her vision for the year's theme. Entry shows good skill with computer graphics. Entry has inconsistent workmanship. computer graphics is framed & self supporting & does not effect overall impact of this entry. Artist used some of the art elements:lines,shapes, forms,colours,light & dark contrasts,textures . Some elements overpower, some appeared unfinished. Points of interest took time to see within computer graphics. Movement a little confused or disjointed. Sense of size or scale in computer graphics confusing. Entry shows some original	Artist illustration of his/her vision of year's theme is unclear. Entry shows some skill with computer graphics. Entry is mis-matched and careless. Computer graphics is not framed or not self supporting & distracts from overall impact of this entry. Artist used very little of art elements for expressing their ideas. Elements did not blend, but distracted. Entry too jumbled, no point that draws viewer's eyes. No illusion of action or change in viewers eye. No sense of size or scale with small/large objects. Entry shows no effort at

	Exemplary	Competent	Developing
<b>DRAWING</b> Standards Requirement	Entry not greater than18x24 inches including frame. Index card attached beneath entry includes:artist's name,year level,age and home congregation	Entry not greater than18x24 inches including frame. Index card attached beneath entry includes:artist's name,year level,age and home congregation	Entry is greater than18x24 inches including frame. Index card incomplete or not attached beneath entry.
Message	Artist presents good, clear illustration of his/her vision for the year's theme.	Artist presents illustration of his/her vision for the year's theme.	Artist illustration of his/her vision of year's theme is unclear.
Craftsmanship	Entry shows exceptional skill with drawing. Entry is very neat, thought out and orderly.	Entry shows good skill with drawing. Entry has inconsistent workmanship.	Entry shows some skill with drawing. Entry is mis-matched and careless.
Presentation	Drawing is framed & self supporting & enhances overall impact of this entry.	Drawing is framed & self supporting & does not effect overall impact of this entry.	Drawing is not framed or not self supporting & distracts from overall impact of this entry.
Variety	Artist consistently used many different lines, shapes, forms, colours, light & dark contrasts, along with textures.	Artist used some of the art elements:lines,shapes, forms,colours,light & dark contrasts, textures .	Artist used very little of art elements for expressing their ideas.
Balance	Elements arranged so parts blend & enhance.	Some elements overpower, some appeared unfinished.	Elements did not blend, but distracted.
Emphasis	Entry has points of interest that draws viewer's eyes to view. Entry creates illusion of	Points of interest took time to see within drawing. Movement a little confused	Entry too jumbled, no point that draws viewer's eyes. No illusion of action or
Movement	action or change in viewers eye. Entry creates sense of size	or disjointed. Sense of size or scale	change in viewers eye. No sense of size or scale
Proportion	or scale with small/large objects. Entry shows great amount	within drawing confusing.	with small/large objects.
Creativity	of original thought. Ideas very creative and inventive.	Entry shows some original thought and ideas.	Entry shows no effort at original thought or ideas.
Overall Effectiveness	Entry was very interesting to look at. Provoked more thoughtful	Gave some idea about	Entry was confusing to look at. Not well executed for this
Possible →	insight into this years theme. Exemplary	this years theme. Competent	years theme. Developing
PEN&INK Standards Requirement	Entry not greater than18x24	Entry not greater than18x24 inches including frame. Index card attached beneath entry includes:artist's	Entry is greater than18x24 inches including frame. Index card not attached
	name,year level,age andhome congregation	name,year level,age andhome congregation	beneath entry or incomplete.
Message		home congregation Artist presents illustration of	beneath entry or incomplete. Artist illustration of his/her vision of year's theme is unclear.
Message Craftsmanship	home congregation Artist presents good, clear illustration of his/her vision for the year's theme. Entry shows exceptional skill with Pen&lnk	home congregation Artist presents illustration of his/her vision for the year's	Artist illustration of his/her
Craftsmanship	home congregation Artist presents good, clear illustration of his/her vision for the year's theme. Entry shows exceptional skill with Pen&Ink. Entry is very neat, thought	home congregation Artist presents illustration of his/her vision for the year's theme. Entry shows good skill with Pen&Ink. Entry has inconsistent	Artist illustration of his/her vision of year's theme is unclear. Entry shows some skill with Pen&Ink. Entry is mis-matched and
Craftsmanship	home congregation Artist presents good, clear illustration of his/her vision for the year's theme. Entry shows exceptional skill with Pen&Ink. Entry is very neat, thought out and orderly. Pen&Ink is framed & self supporting & enhances overall	home congregation Artist presents illustration of his/her vision for the year's theme. Entry shows good skill with Pen&Ink. Entry has inconsistent workmanship. Pen&Ink is framed & self supporting & does not effect overall impact of this entry. Artist used some of the art elements:lines,shapes, forms,colours,light & dark	Artist illustration of his/her vision of year's theme is unclear. Entry shows some skill with Pen&Ink. Entry is mis-matched and careless. Pen&Ink is not framed or not self supporting & distracts from
Craftsmanship	home congregation Artist presents good, clear illustration of his/her vision for the year's theme. Entry shows exceptional skill with Pen&Ink. Entry is very neat, thought out and orderly. Pen&Ink is framed & self supporting & enhances overall impact of this entry. Artist consistently used many different lines, shapes, forms, colours, light & dark	home congregation Artist presents illustration of his/her vision for the year's theme. Entry shows good skill with Pen&Ink. Entry has inconsistent workmanship. Pen&Ink is framed & self supporting & does not effect overall impact of this entry. Artist used some of the art elements:lines,shapes,	Artist illustration of his/her vision of year's theme is unclear. Entry shows some skill with Pen&Ink. Entry is mis-matched and careless. Pen&Ink is not framed or not self supporting & distracts from overall impact of this entry. Artist used very little of art elements for expressing their
Craftsmanship Presentation Variety	home congregation Artist presents good, clear illustration of his/her vision for the year's theme. Entry shows exceptional skill with Pen&Ink. Entry is very neat, thought out and orderly. Pen&Ink is framed & self supporting & enhances overall impact of this entry. Artist consistently used many different lines, shapes, forms, colours, light & dark contrasts, along with textures . Elements arranged so parts	home congregation Artist presents illustration of his/her vision for the year's theme. Entry shows good skill with Pen&Ink. Entry has inconsistent workmanship. Pen&Ink is framed & self supporting & does not effect overall impact of this entry. Artist used some of the art elements:lines,shapes, _forms,colours,light & dark contrasts, textures . Some elements overpower,	Artist illustration of his/her vision of year's theme is unclear. Entry shows some skill with Pen&Ink. Entry is mis-matched and careless. Pen&Ink is not framed or not self supporting & distracts from overall impact of this entry. Artist used very little of art elements for expressing their ideas. Elements did not blend, but
Craftsmanship Presentation Variety Balance	home congregation Artist presents good, clear illustration of his/her vision for the year's theme. Entry shows exceptional skill with Pen&Ink. Entry is very neat, thought out and orderly. Pen&Ink is framed & self supporting & enhances overall impact of this entry. Artist consistently used many different lines, shapes, forms, colours, light & dark contrasts, along with textures . Elements arranged so parts blend & enhance. Entry has points of interest	home congregation Artist presents illustration of his/her vision for the year's theme. Entry shows good skill with Pen&Ink. Entry has inconsistent workmanship. Pen&Ink is framed & self supporting & does not effect overall impact of this entry. Artist used some of the art elements:lines,shapes, forms,colours,light & dark contrasts, textures . Some elements overpower, some appeared unfinished. Points of interest took time	Artist illustration of his/her vision of year's theme is unclear. Entry shows some skill with Pen&Ink. Entry is mis-matched and careless. Pen&Ink is not framed or not self supporting & distracts from overall impact of this entry. Artist used very little of art elements for expressing their ideas. Elements did not blend, but distracted. Entry too jumbled, no point
Craftsmanship Presentation Variety Balance Emphasis	home congregation Artist presents good, clear illustration of his/her vision for the year's theme. Entry shows exceptional skill with Pen&Ink. Entry is very neat, thought out and orderly. Pen&Ink is framed & self supporting & enhances overall impact of this entry. Artist consistently used many different lines, shapes, forms, colours, light & dark contrasts, along with textures . Elements arranged so parts blend & enhance. Entry has points of interest that draws viewer's eyes to view. Entry creates illusion of action or change in viewers eye. Entry creates sense of size or scale with small/large objects.	home congregation Artist presents illustration of his/her vision for the year's theme. Entry shows good skill with Pen&Ink. Entry has inconsistent workmanship. Pen&Ink is framed & self supporting & does not effect overall impact of this entry. Artist used some of the art elements:lines,shapes, forms,colours,light & dark contrasts, textures . Some elements overpower, some appeared unfinished. Points of interest took time to see within Pen&Ink. Movement a little confused	Artist illustration of his/her vision of year's theme is unclear. Entry shows some skill with Pen&Ink. Entry is mis-matched and careless. Pen&Ink is not framed or not self supporting & distracts from overall impact of this entry. Artist used very little of art elements for expressing their ideas. Elements did not blend, but distracted. Entry too jumbled, no point that draws viewer's eyes. No illusion of action or
Craftsmanship Presentation Variety Balance Emphasis Movement	home congregation Artist presents good, clear illustration of his/her vision for the year's theme. Entry shows exceptional skill with Pen&Ink. Entry is very neat, thought out and orderly. Pen&Ink is framed & self supporting & enhances overall impact of this entry. Pen&Ink is framed & self supporting & enhances overall impact of this entry. Artist consistently used many different lines, shapes, forms, colours, light & dark contrasts, along with textures . Elements arranged so parts blend & enhance. Entry has points of interest that draws viewer's eyes to view. Entry creates illusion of action or change in viewers eye. Entry creates sense of size or scale with small/large objects. Entry shows great amount of original thought. Ideas very	home congregation Artist presents illustration of his/her vision for the year's theme. Entry shows good skill with Pen&Ink. Entry has inconsistent workmanship. Pen&Ink is framed & self supporting & does not effect overall impact of this entry. Artist used some of the art elements:lines,shapes, forms,colours,light & dark contrasts, textures . Some elements overpower, some appeared unfinished. Points of interest took time to see within Pen&Ink. Movement a little confused or disjointed. Sense of size or scale	Artist illustration of his/her vision of year's theme is unclear. Entry shows some skill with Pen&Ink. Entry is mis-matched and careless. Pen&Ink is not framed or not self supporting & distracts from overall impact of this entry. Artist used very little of art elements for expressing their ideas. Elements did not blend, but distracted. Entry too jumbled, no point that draws viewer's eyes. No illusion of action or change in viewers eye. No sense of size or scale
Craftsmanship Presentation Variety Balance Emphasis Movement Proportion	home congregation Artist presents good, clear illustration of his/her vision for the year's theme. Entry shows exceptional skill with Pen&Ink. Entry is very neat, thought out and orderly. Pen&Ink is framed & self supporting & enhances overall impact of this entry. Artist consistently used many different lines, shapes, forms, colours, light & dark contrasts, along with textures . Elements arranged so parts blend & enhance. Entry has points of interest that draws viewer's eyes to view. Entry creates illusion of action or change in viewers eye. Entry shows great amount	home congregation Artist presents illustration of his/her vision for the year's theme. Entry shows good skill with Pen&Ink. Entry has inconsistent workmanship. Pen&Ink is framed & self supporting & does not effect overall impact of this entry. Artist used some of the art elements:lines,shapes, forms,colours,light & dark contrasts, textures . Some elements overpower, some appeared unfinished. Points of interest took time to see within Pen&Ink. Movement a little confused or disjointed. Sense of size or scale within Pen&Ink confusing. Entry shows some original thought and ideas.	Artist illustration of his/her vision of year's theme is unclear. Entry shows some skill with Pen&Ink. Entry is mis-matched and careless. Pen&Ink is not framed or not self supporting & distracts from overall impact of this entry. Artist used very little of art elements for expressing their ideas. Elements did not blend, but distracted. Entry too jumbled, no point that draws viewer's eyes. No illusion of action or change in viewers eye. No sense of size or scale with small/large objects. Entry shows no effort at

Possible $\rightarrow$	Exemplary	Competent	Developing
STRINGART Standards Requirement	Entry not greater than18x24 inches including frame. Index card attached beneath entry includes:artist's name,year level,age and home congregation	Entry not greater than18x24 inches including frame. Index card attached beneath entry includes:artist's name,year level,age and home congregation	Entry is greater than18x24 inches including frame. Index card not attached beneath entry or incomplete.
Message	Artist presents good, clear illustration of his/her vision for the year's theme.	Artist presents illustration of his/her vision for the year's theme.	Artist illustration of his/her vision of year's theme is unclear.
Craftsmanship	Entry shows exceptional skill with string art. Entry is very neat, thought out and orderly.	Entry shows good skill with string art. Entry has inconsistent workmanship.	Entry shows some skill with string art. Entry is mis-matched and careless.
Presentation	string art is framed & self supporting & enhances overall impact of this entry.	string art is framed & self supporting & does not effect overall impact of this entry.	string art is not framed or not self supporting & distracts from overall impact of this entry.
Variety	Artist consistently used many different lines, shapes, forms, colours, light & dark contrasts, along with textures.	Artist used some of the art elements:lines,shapes, forms,colours,light & dark contrasts, textures .	Artist used very little of art elements for expressing their ideas.
Balance	Elements arranged so parts blend & enhance.	Some elements overpower, some appeared unfinished.	Elements did not blend, but distracted.
Emphasis	Entry has points of interest that draws viewer's eyes to view.	Points of interest took time to see within string art.	Entry too jumbled, no point that draws viewer's eyes.
Movement	Entry creates illusion of action or change in viewers eye.	Movement a little confused or disjointed.	No illusion of action or change in viewers eye.
Proportion	Entry creates sense of size or scale with small/large objects.	Sense of size or scale within string art confusing.	No sense of size or scale with small/large objects.
Creativity	Entry shows great amount of original thought. Ideas very creative and inventive.	Entry shows some original thought and ideas.	Entry shows no effort at original thought or ideas.
Overall Effectiveness	Entry was very interesting to look at. Provoked more thoughtful insight into this years theme.	Entry was nice to look at. Gave some idea about this years theme.	Entry was confusing to look at. Not well executed for this years theme.
$Possible \rightarrow$	Exemplary	Competent	Developing
PASTELS Standards	Entry not greater than18x24 inches including frame. Index card attached	inches including frame.	Entry is greater than18x24 inches including frame.

PASTELS Standards Requirement	Index card attached beneath entry includes:artist's	inches including frame. Index card attached beneath entry includes:artist's name,year level,age and home congregation	Entry is greater than18x24 inches including frame. Index card not attached beneath entry or incomplete.
Message	Artist presents good, clear illustration of his/her vision for the year's theme.	Artist presents illustration of his/her vision for the year's theme.	Artist illustration of his/her vision of year's theme is unclear.
Craftsmanship	Entry shows exceptional skill with pastels. Entry is very neat, thought out and orderly.	Entry shows good skill with pastels. Entry has inconsistent workmanship.	Entry shows some skill with pastels. Entry is mis-matched and careless.
	pastels is framed & self supporting & enhances overall impact of this entry.	pastels is framed & self supporting & does not effect overall impact of this entry.	pastels is not framed or not self supporting & distracts from overall impact of this entry.
Variety	Artist consistently used many different lines, shapes, forms, colours, light & dark contrasts, along with textures.	Artist used some of the art elements:lines,shapes, forms,colours,light & dark contrasts, textures .	Artist used very little of art elements for expressing their ideas.
Balance	Elements arranged so parts blend & enhance.	Some elements overpower, some appeared unfinished.	Elements did not blend, but distracted.
Emphasis	Entry has points of interest that draws viewer's eyes to view.	Points of interest took time to see within pastels.	Entry too jumbled, no point that draws viewer's eyes.
Movement	Entry creates illusion of action or change in viewers eye.	Movement a little confused or disjointed.	No illusion of action or change in viewers eye.
Proportion	Entry creates sense of size or scale with small/large objects.	Sense of size or scale within pastels confusing.	No sense of size or scale with small/large objects.
	Entry shows great amount of original thought. Ideas very creative and inventive.	Entry shows some original thought and ideas.	Entry shows no effort at original thought or ideas.
Overall Effectiveness	Entry was very interesting to look at. Provoked more thoughtful	Entry was nice to look at. Gave some idea about this years theme.	Entry was confusing to look at. Not well executed for this years theme.

Possible $\rightarrow$	Exemplary	Competent	Developing
SCULPTURE Standards Requirement	Entry not greater than12x12 inches & less than 18 inches tall. Index card attached beneath entry includes:artist's name,year level,age and home congregation	Entry not greater than12x12 inches & less than 18 inches tall. Index card attached beneath entry includes:artist's name,year level,age and home congregation	Entry is greater than12x12 inches or over 18 inches tall. Index card not attached beneath entry or incomplete.
Message	Artist presents good, clear illustration of his/her vision for the year's theme.	Artist presents illustration of his/her vision for the year's theme.	Artist illustration of his/her vision of year's theme is unclear.
Craftsmanship	Entry shows exceptional skill with sculpture. Entry is very neat, thought out and orderly.	Entry shows good skill with sculpture. Entry has inconsistent workmanship.	Entry shows some skill with sculpture. Entry is mis-matched and careless.
Presentation	Sculpture is self supporting & enhances overall impact of this entry.	Sculpture is self supporting & does not effect overall impact of this entry.	Sculpture is not self supporting & distracts from overall impact of this entry.
Variety	Artist consistently used many different lines, shapes, forms, colours, light & dark contrasts, along with textures.	Artist used some of the art elements:lines,shapes, forms,colours,light & dark contrasts, textures .	Artist used very little of art elements for expressing their ideas.
Balance	Elements arranged so parts blend & enhance.	Some elements overpower, some appeared unfinished.	Elements did not blend, but distracted.
Emphasis	Entry has points of interest that draws viewer's eyes to view.	Points of interest took time to see within sculpture.	Entry too jumbled, no point that draws viewer's eyes.
Movement	Entry creates illusion of action or change in viewers eye.	Movement a little confused or disjointed.	No illusion of action or change in viewers eye.
Proportion	Entry creates sense of size or scale with small/large objects.	Sense of size or scale within sculpture confusing.	No sense of size or scale with small/large objects.
Creativity	Entry shows great amount of original thought. Ideas very creative and inventive.	Entry shows some original thought and ideas.	Entry shows no effort at original thought or ideas.
Overall Effectiveness	Entry was very interesting to look at. Provoked more thoughtful	Entry was nice to look at.	Entry was confusing to look at. Not well executed for this
	insight into this years theme.	this years theme.	years theme.
			·
Possible $\rightarrow$	Exemplary	Competent	Developing
	Entry not greater than18x24	Competent Entry not greater than18x24 inches including frame. 3x5 card attached beneath entry includes:artist's name, year level,age andhome congregation	Entry is greater than18x24 inches including frame. 3x5 card not attached
MIXED MEDIA Standards Requirement	Entry not greater than18x24 inches including frame. 3x5 card attached beneath entry includes:artist's name, year level,age andhome	Entry not greater than18x24 inches including frame. 3x5 card attached beneath entry includes:artist's name, year level,age andhome congregation	Entry is greater than18x24 inches including frame. 3x5 card not attached
MIXED MEDIA Standards Requirement Message	Entry not greater than18x24 inches including frame. 3x5 card attached beneath entry includes:artist's name, year level,age andhome congregation Artist presents good, clear illustration of his/her vision for the	Entry not greater than18x24 inches including frame. 3x5 card attached beneath entry includes:artist's name, year level,age andhome congregation Artist presents illustration of his/her vision for the year's	Entry is greater than18x24 inches including frame. 3x5 card not attached beneath entry or incomplete. Artist illustration of his/her
MIXED MEDIA Standards Requirement Message Craftsmanship	Entry not greater than18x24 inches including frame. 3x5 card attached beneath entry includes:artist's name, year level,age andhome congregation Artist presents good, clear illustration of his/her vision for the year's theme. Entry shows exceptional skill with mixed media. Entry is very neat, thought	Entry not greater than18x24 inches including frame. 3x5 card attached beneath entry includes:artist's name, year level,age andhome congregation Artist presents illustration of his/her vision for the year's theme. Entry shows good skill with mixed media. Entry has	Entry is greater than18x24 inches including frame. 3x5 card not attached beneath entry or incomplete. Artist illustration of his/her vision of year's theme is unclear. Entry shows some skill with mixed media. Entry is mis-matched
MIXED MEDIA Standards Requirement Message Craftsmanship Presentation	Entry not greater than18x24 inches including frame. 3x5 card attached beneath entry includes:artist's name, year level,age andhome congregation Artist presents good, clear illustration of his/her vision for the year's theme. Entry shows exceptional skill with mixed media. Entry is very neat, thought out and orderly. mixed media is framed & self supporting & enhances	Entry not greater than18x24 inches including frame. 3x5 card attached beneath entry includes:artist's name, year level,age andhome congregation Artist presents illustration of his/her vision for the year's theme. Entry shows good skill with mixed media. Entry has inconsistent workmanship. mixed media is framed & self supporting & does not effect	Entry is greater than18x24 inches including frame. 3x5 card not attached beneath entry or incomplete. Artist illustration of his/her vision of year's theme is unclear. Entry shows some skill with mixed media. Entry is mis-matched and careless. mixed media is not framed or not self supporting & distracts
MIXED MEDIA Standards Requirement Message Craftsmanship Presentation	Entry not greater than18x24 inches including frame. 3x5 card attached beneath entry includes:artist's name, year level,age andhome congregation Artist presents good, clear illustration of his/her vision for the year's theme. Entry shows exceptional skill with mixed media. Entry is very neat, thought out and orderly. mixed media is framed & self supporting & enhances overall impact of this entry. Artist consistently used many different lines, shapes, forms, colors, light & dark	Entry not greater than18x24 inches including frame. 3x5 card attached beneath entry includes:artist's name, year level,age andhome congregation Artist presents illustration of his/her vision for the year's theme. Entry shows good skill with mixed media. Entry has inconsistent workmanship. mixed media is framed & self supporting & does not effect overall impact of this entry. Artist used some of the art elements:lines,shapes, forms,colors,light & dark	Entry is greater than18x24 inches including frame. 3x5 card not attached beneath entry or incomplete. Artist illustration of his/her vision of year's theme is unclear. Entry shows some skill with mixed media. Entry is mis-matched and careless. mixed media is not framed or not self supporting & distracts from overall impact of this entry. Artist used very little of art elements for expressing their
MIXED MEDIA Standards Requirement Message Craftsmanship Presentation Variety	<pre>Entry not greater than18x24 inches including frame3x5 card attached beneath entry includes:artist's name,year level,age andhome congregationArtist presents good, clear illustration of his/her vision for the year's themeEntry shows exceptional skill with mixed mediaEntry is very neat, thought out and orderlymixed media is framed &amp; self supporting &amp; enhances overall impact of this entryArtist consistently used many different lines, shapes, forms, colors, light &amp; dark contrasts, along with texturesElements arranged so parts</pre>	Entry not greater than18x24 inches including frame. 3x5 card attached beneath entry includes:artist's name, year level,age andhome congregation Artist presents illustration of his/her vision for the year's theme. Entry shows good skill with mixed media. Entry has inconsistent workmanship. mixed media is framed & self supporting & does not effect overall impact of this entry. Artist used some of the art elements:lines,shapes, forms,colors,light & dark contrasts, textures . Some elements overpower,	Entry is greater than18x24 inches including frame. 3x5 card not attached beneath entry or incomplete. Artist illustration of his/her vision of year's theme is unclear. Entry shows some skill with mixed media. Entry is mis-matched and careless. mixed media is not framed or not self supporting & distracts from overall impact of this entry. Artist used very little of art elements for expressing their ideas. Elements did not blend, but
MIXED MEDIA Standards Requirement Message Craftsmanship Presentation Variety Balance	Entry not greater than18x24 inches including frame. 3x5 card attached beneath entry includes:artist's name, year level,age andhome congregation Artist presents good, clear illustration of his/her vision for the year's theme. Entry shows exceptional skill with mixed media. Entry is very neat, thought out and orderly. mixed media is framed & self supporting & enhances overall impact of this entry. Artist consistently used many different lines, shapes, forms, colors, light & dark contrasts, along with textures . Elements arranged so parts blend & enhance. Entry has points of interest	Entry not greater than18x24 inches including frame. 3x5 card attached beneath entry includes:artist's name, year level,age andhome congregation Artist presents illustration of his/her vision for the year's theme. Entry shows good skill with mixed media. Entry has inconsistent workmanship. mixed media is framed & self supporting & does not effect overall impact of this entry. Artist used some of the art elements:lines,shapes, _forms,colors,light & dark contrasts, textures . Some elements overpower, some appeared unfinished. Points of interest took time	Entry is greater than18x24 inches including frame. 3x5 card not attached beneath entry or incomplete. Artist illustration of his/her vision of year's theme is unclear. Entry shows some skill with mixed media. Entry is mis-matched and careless. mixed media is not framed or not self supporting & distracts from overall impact of this entry. Artist used very little of art elements for expressing their ideas. Elements did not blend, but distracted. Entry too jumbled, no point
MIXED MEDIA Standards Requirement Message Craftsmanship Presentation Variety Balance Emphasis	<pre>Entry not greater than18x24 inches including frame. 3x5 card attached beneath entry includes:artist's name, year level,age andhome congregation</pre> Artist presents good, clear illustration of his/her vision for the year's theme. Entry shows exceptional skill with mixed media. Entry is very neat, thought out and orderly. mixed media is framed & self supporting & enhances overall impact of this entry. Artist consistently used many different lines, shapes, forms, colors, light & dark contrasts, along with textures . Elements arranged so parts blend & enhance. Entry has points of interest that draws viewer's eyes. Entry creates illusion of action or change in viewers eye. Entry creates sense of size or scale with small/large objects.	Entry not greater than18x24 inches including frame. 3x5 card attached beneath entry includes:artist's name, year level,age andhome congregation Artist presents illustration of his/her vision for the year's theme. Entry shows good skill with mixed media. Entry has inconsistent workmanship. mixed media is framed & self supporting & does not effect overall impact of this entry. Artist used some of the art elements:lines,shapes, forms,colors,light & dark contrasts, textures . Some elements overpower, some appeared unfinished. Points of interest took time to see within mixed media. Movement a little confused	Entry is greater than18x24 inches including frame. 3x5 card not attached beneath entry or incomplete. Artist illustration of his/her vision of year's theme is unclear. Entry shows some skill with mixed media. Entry is mis-matched and careless. mixed media is not framed or not self supporting & distracts from overall impact of this entry. Artist used very little of art elements for expressing their ideas. Entry too jumbled, no point that draws viewer's eyes. No illusion of action or
MIXED MEDIA Standards Requirement Message Craftsmanship Presentation Variety Balance Emphasis Movement	Entry not greater than18x24 inches including frame. 3x5 card attached beneath entry includes:artist's name, year level,age andhome congregation Artist presents good, clear illustration of his/her vision for the year's theme. Entry shows exceptional skill with mixed media. Entry is very neat, thought out and orderly. mixed media is framed & self supporting & enhances overall impact of this entry. Artist consistently used many different lines, shapes, forms, colors, light & dark contrasts, along with textures . Elements arranged so parts blend & enhance. Entry has points of interest that draws viewer's eyes. Entry creates illusion of action or change in viewers eye. Entry creates sense of size	Entry not greater than18x24 inches including frame. 3x5 card attached beneath entry includes:artist's name, year level,age andhome congregation Artist presents illustration of his/her vision for the year's theme. Entry shows good skill with mixed media. Entry has inconsistent workmanship. mixed media is framed & self supporting & does not effect overall impact of this entry. Artist used some of the art elements:lines,shapes, forms,colors,light & dark contrasts, textures . Some elements overpower, some appeared unfinished. Points of interest took time to see within mixed media. Movement a little confused or disjointed. Sense of size or scale	Entry is greater than18x24 inches including frame. 3x5 card not attached beneath entry or incomplete. Artist illustration of his/her vision of year's theme is unclear. Entry shows some skill with mixed media. Entry is mis-matched and careless. mixed media is not framed or not self supporting & distracts from overall impact of this entry. Artist used very little of art elements for expressing their ideas. Elements did not blend, but distracted. Entry too jumbled, no point that draws viewer's eyes. No illusion of action or change in viewers eye. No sense of size or scale
MIXED MEDIA Standards Requirement Message Craftsmanship Presentation Variety Balance Emphasis Movement Proportion	Entry not greater than18x24 inches including frame. 3x5 card attached beneath entry includes:artist's name, year level,age andhome congregation Artist presents good, clear illustration of his/her vision for the year's theme. Entry shows exceptional skill with mixed media. Entry is very neat, thought out and orderlymixed media is framed & self supporting & enhances overall impact of this entryArtist consistently used many different lines, shapes, forms, colors, light & dark contrasts, along with texturesElements arranged so parts blend & enhanceEntry has points of interest that draws viewer's eyesEntry creates illusion of action or change in viewers eyeEntry shows great amount of original thought. Ideas very	Entry not greater than18x24 inches including frame. 3x5 card attached beneath entry includes:artist's name, year level,age andhome congregation Artist presents illustration of his/her vision for the year's theme. Entry shows good skill with mixed media. Entry has inconsistent workmanship. mixed media is framed & self supporting & does not effect overall impact of this entry. Artist used some of the art elements:lines,shapes, forms,colors,light & dark contrasts, textures . Some elements overpower, some appeared unfinished. Points of interest took time to see within mixed media. Movement a little confused or disjointed. Sense of size or scale within mixed media confusing. Entry shows some original thought and ideas.	Entry is greater than18x24 inches including frame. 3x5 card not attached beneath entry or incomplete. Artist illustration of his/her vision of year's theme is unclear. Entry shows some skill with mixed media. Entry is mis-matched and careless. Mixed media is not framed or not self supporting & distracts from overall impact of this entry. Artist used very little of art elements for expressing their ideas. Elements did not blend, but distracted. Entry too jumbled, no point that draws viewer's eyes. No sense of size or scale with small/large objects. Entry shows no effort at